

E36 20 1/4" x 8"

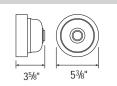
Weight: 1.5 lbs

ACCESSORIES

(Spun Aluminum)





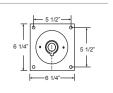


SC Scroll

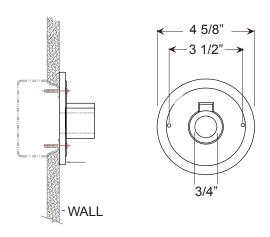


SQ Square Back Plate





CAST BACK PLATE MOUNTING DETAIL



Project: _ Quantity: Fixture Type: ___ Customer: _





Specifications

Due to size or weight, RLM arms may not accommodate all ANP RLM

Cast back plate is provided as standard. Fits standard 4/0 junction box.

Material: Arm is aluminum, Schedule 40, 3/4" ips. All parts are durable 356 cast aluminum. All mounting hard-ware provided shall be stainless steel or zinc plated steel and may not match finish.

Fixture Mounting: Arm is threaded to attach to 3/4" fixture hub.

Electrical: Pull wire provided with fixture.

Accessories:

Optional cast back plate cover (CBC) slides over arm and is secured to arm by a set screw.

Optional scroll (SC) is welded to arm per customer specification.

Finish:

A polyester powder coat high quality finish is electro-statically applied and baked at 430° for exceptional durability and color retention. Products undergo an intensive five-step cleansing and pretreatment process for maximum paint adhesion.

Marine grade finish provides superior salt, humidity and UV protection. This coating withstands up to 3000 hours of continuous salt spray, comes with a 5-year warranty and is available in either a textured or gloss

Modifications:Consult factory for custom or modified arms.

| FINISHES | | | | | |
|---|-----------------|--------------------------|-------------------|-----------------|-------------------------------------|
| Standard Grade | Marine Grade | | Standard Grade | Marine Grade | |
| 40 | NA | Raw Unfinished | 53 | 100 | Copper Clay |
| 41 | 101 | Black | 56 | 109 | Silver |
| 42 | 102 | Forest Green | 61 | 106 | Black Verde |
| 43 | 114 | Bright Red | 70 | 118 | Painted Chrome |
| 44 | 107 | White | 71 | 105 | Painted Copper |
| 45 | 112 | Bright Blue | 72 | 108 | Textured Black |
| 46 | 123 | Sunny Yellow | 73 | 125 | Matte Black |
| 47 | 120 | Aqua Green | 76 | 121 | Textured Architectural Bronze |
| 49 | NA | Galvanized | 77 | 127 | Textured White |
| 50 | 111 | Navy | 78 | 124 | Textured Silver |
| 51 | 103 | Architectural Bronze | 10 | 130 | Aspen Green |
| 52 | 104 | Patina Verde | 11 | 131 | Cantaloupe |
| 12 | 133 | Lilac | 13 | 132 | Putty |
| Premium Grade | Marine Grade | | Premium Grade | Marine Grade | |
| 81 | 129 | Extreme Chrome | 64 | 116 | Candy Apple Red |
| 80 | 117 | Textured Desert Stone | 65 | 122 | Cobalt Blue |
| 67 | 119 | Butterscotch | 82 | 128 | Graystone |
| 66 | 115 | Caramel | 69 | 113 | Gunmetal Gray |
| 68 | 126 | Black Silver | 83 | 134 | Oil Rubbed Bronze |
| Consult factory for additional paint charges and availability | | | | | |