		Project:	-				
		Fixture Type:			Quantity:		
		Customer:					
	-16 1/8"——>	Specifications			Made in USA		minating
		Fitter: Fitter is durable 356 cast aluminu All hardware provided shall be sta steel or zinc plated steel.		Electri Approx luminai post m Finish	imately 12" of re. Additional ount arms and	pull wire exten pull wire provic wall mounts.	ds from led for
32 1/8"		Acorn Globe: Acorn Globes available in Type II refractive polycarbonate material. Fixture Mounting: Post Mount: Post Cap with set sc		A polye electro for exc Produc cleansi	ester powder co -statically appli eptional durabi ts undergo an	bat high quality ed and baked lity and color re- intensive five-s timent process	at 430° etention. step
		Fits 3" and 4" poles. Drivers: Universal voltage 120-277 is stan dimming is standard for LED platt	dard. 0-10V	Marine humidit withsta	grade finish pr y and UV prote nds up to 3000	rovides superio ection. This co hours of conti a 5-year warr	ating nuous
		See page 2 table for LED engine specs, voltage and dimming proto	and driver	availab Modifi	le in either a te	extured or gloss stom or modifie	s surface.
	1.5 lbs	ilog Logic F0562, 12, CLT3, P078LD4D		РС	- FIN02	- WM214	1 - <u>72</u>
LED EPA: 1.	81 r Lumir Ser		Optic CCT	Accesso	ries Finial	Mounting	Finish
Catalog Number							
LF0562	2	3 4 5 6	5) 7 -		8	_	9
1 OPTIONAL CAGES	6	ACCESSORIES	8	MOU		URCE	
	110000						
See Page 3 for Style/Design	HSS90	(90° House Side Shield, polished)	Post Mou			Wall Mount Ar	
<u> </u>	HSS120	(120° House Side Shield, polished)	*See Page 4 fo	or Style/	Size *See	Page 4 for Sty	yle/Size
	HSS120 PHSS90	(120° House Side Shield, polished) (90° House Side/Uplight Shield, polished)			Size *See WM214	Page 4 for Sty 41 WM	
11, 12, 13, 14, 15	HSS120 PHSS90 PHSS120	(120° House Side Shield, polished) (90° House Side/Uplight Shield, polished) (120° House Side/Uplight Shield, polished)	*See Page 4 fo PA5151	PA8711	Size *See WM214	Page 4 for Sty 41 WM 11 WM	yle/Size I8581
11, 12, 13, 14, 15 21, 22, 23, 24, 25	HSS120 PHSS90 PHSS120	 (120° House Side Shield, polished) (90° House Side/Uplight Shield, polished) (120° House Side/Uplight Shield, polished) HV (20w, High Voltage LED Emergency Driver, remote placement, for use with 	*See Page 4 fo PA5151 PA5171	PA8711	Size *See WM214 WM224	Page 4 for Sty 41 WM 11 WM 51	yle/Size I8581
11, 12, 13, 14, 15 21, 22, 23, 24, 25 31, 32, 33, 34, 35 41, 42, 43, 44, 45	HSS120 PHSS90 PHSS120 *EMG-LED20	 (120° House Side Shield, polished) (90° House Side/Uplight Shield, polished) (120° House Side/Uplight Shield, polished) (120° House Side/Uplight Shield, polished) HV (20w, High Voltage LED Emergency Driver, remote placement, for use with Platforms, 78w or less) 	*See Page 4 fo PA5151 PA5171 PA5411	PA8711	Size *See WM214 WM222 WM333	Page 4 for Sty 41 WM 11 WM 51 11	yle/Size I8581
11, 12, 13, 14, 15 21, 22, 23, 24, 25 31, 32, 33, 34, 35 41, 42, 43, 44, 45 2 LENS	HSS120 PHSS90 PHSS120	 (120° House Side Shield, polished) (90° House Side/Uplight Shield, polished) (120° House Side/Uplight Shield, polished) HV (20w, High Voltage LED Emergency Driver, remote placement, for use with 	*See Page 4 fo PA5151 PA5171 PA5411 PA5621	PA8711	Size *See WM214 WM22 WM334 WM45	Page 4 for Sty 41 WN 11 WN 51 11	yle/Size I8581
11, 12, 13, 14, 15 21, 22, 23, 24, 25 31, 32, 33, 34, 35 41, 42, 43, 44, 45 2 LENS CLT3 (Type III Clear Refractive Polycarbonate)	HSS120 PHSS90 PHSS120 *EMG-LED20	 (120° House Side Shield, polished) (90° House Side/Uplight Shield, polished) (120° House Side/Uplight Shield, polished) (120° House Side/Uplight Shield, polished) HV (20w, High Voltage LED Emergency Driver, remote placement, for use with Platforms, 78w or less) 	*See Page 4 fo PA5151 PA5171 PA5411 PA5621 PA5651	PA8711	Size *See WM214 WM224 WM334 WM455 WM513	Page 4 for Sty 41 WM 11 WN 51 11 31 61	yle/Size I8581
11, 12, 13, 14, 15 21, 22, 23, 24, 25 31, 32, 33, 34, 35 41, 42, 43, 44, 45 2 LENS CLT3 (Type III Clear Refractive Polycarbonate)	HSS120 PHSS90 PHSS120 *EMG-LED200 HLMSPC-06	 (120° House Side Shield, polished) (90° House Side/Uplight Shield, polished) (120° House Side/Uplight Shield, polished) (120° House Side/Uplight Shield, polished) HV (20w, High Voltage LED Emergency Driver, remote placement, for use with Platforms, 78w or less) (High-Low Motion Sensor/Photocell; 15' - 30' Sensor Mounting Height) (High-Low Motion Sensor/Photocell; 	*See Page 4 fd PA5151 PA5171 PA5411 PA5621 PA5651 PA6211	PA8711	Size *See WM214 WM222 WM334 WM45 WM513 WM516	Page 4 for Sty 41 WM 51 11 31 61 11	yle/Size I8581
11, 12, 13, 14, 15 21, 22, 23, 24, 25 31, 32, 33, 34, 35 41, 42, 43, 44, 45 2 LENS CLT3 (Type III Clear Refractive Polycarbonate) CLT5 (Type V Clear Refractive Polycarbonate)	HSS120 PHSS90 PHSS120 *EMG-LED200 HLMSPC-06 HLMSPC-10	 (120° House Side Shield, polished) (90° House Side/Uplight Shield, polished) (120° House Side/Uplight Shield, polished) (120° House Side/Uplight Shield, polished) HV (20w, High Voltage LED Emergency Driver, remote placement, for use with Platforms, 78w or less) (High-Low Motion Sensor/Photocell; 15' - 30' Sensor Mounting Height) (High-Low Motion Sensor/Photocell; 8' - 15' Sensor Mounting Height) 	*See Page 4 fd PA5151 PA5171 PA5621 PA5651 PA6211 PA7911 PA8031 PA8521	PA8711	Size *See WM214 WM222 WM333 WM45 WM510 WM510 WM510 WM560 WM560	Page 4 for Sty 41 WM 51 11 31 61 11 11 01	yle/Size I8581
11, 12, 13, 14, 15 21, 22, 23, 24, 25 31, 32, 33, 34, 35 41, 42, 43, 44, 45 2 LENS CLT3 (Type III Clear Refractive Polycarbonate) CLT5 (Type V Clear Refractive Polycarbonate) 3 LIGHT SOURCE & WATTAGES	HSS120 PHSS90 PHSS120 *EMG-LED200 HLMSPC-06 HLMSPC-10 PC	 (120° House Side Shield, polished) (90° House Side/Uplight Shield, polished) (120° House Side/Uplight Shield, polished) (120° House Side/Uplight Shield, polished) HV (20w, High Voltage LED Emergency Driver, remote placement, for use with Platforms, 78w or less) (High-Low Motion Sensor/Photocell; 15° - 30' Sensor Mounting Height) (High-Low Motion Sensor/Photocell; 8' - 15' Sensor Mounting Height) (Button Photo Cell) 	*See Page 4 fd PA5151 PA5171 PA5621 PA5651 PA6211 PA6211 PA8031 PA8521 PA8571	PA8711 PA8711 PA883 ⁷	Size *See WM214 WM222 WM333 WM457 WM511 WM511 WM510 WM530	Page 4 for Sty 41 WM 51 11 31 61 11 11 01	yle/Size I8581
11, 12, 13, 14, 15 21, 22, 23, 24, 25 31, 32, 33, 34, 35 41, 42, 43, 44, 45 2 LENS CLT3 (Type III Clear Refractive Polycarbonate) CLT5 (Type V Clear Refractive Polycarbonate) 3 LIGHT SOURCE & WATTAGES	HSS120 PHSS90 PHSS120 *EMG-LED200 HLMSPC-06 HLMSPC-10 PC RNR	 (120° House Side Shield, polished) (90° House Side/Uplight Shield, polished) (120° House Side/Uplight Shield, polished) (120° House Side/Uplight Shield, polished) (H20°, High Voltage LED Emergency Driver, remote placement, for use with Platforms, 78w or less) (High-Low Motion Sensor/Photocell; 15° - 30° Sensor Mounting Height) (High-Low Motion Sensor/Photocell; 8' - 15' Sensor Mounting Height) (Button Photo Cell) (Reinforcing Neck Ring) (Surge Protector, 10kA & 10kV) (Twist Lock photo cell, includes 	*See Page 4 fd PA5151 PA5171 PA5621 PA5651 PA6211 PA7911 PA8031 PA8521	PA8711 PA8711 PA883 ⁷ Mount	Size *See WM214 WM22 WM33 WM45 WM513 WM510 WM53 WM56 WM54 WM56	Page 4 for Sty 41 WM 51 11 31 61 11 11 01	yle/Size I8581
11, 12, 13, 14, 15 21, 22, 23, 24, 25 31, 32, 33, 34, 35 41, 42, 43, 44, 45 2 LENS CLT3 (Type III Clear Refractive Polycarbonate) CLT5 (Type V Clear Refractive Polycarbonate) 3 LIGHT SOURCE & WATTAGES P029LD4D (29w Platform; 400ma Driver)	HSS120 PHSS90 PHSS120 *EMG-LED200 HLMSPC-06 HLMSPC-10 PC RNR SP TLPC	 (120° House Side Shield, polished) (90° House Side/Uplight Shield, polished) (120° House Side/Uplight Shield, polished) (120° House Side/Uplight Shield, polished) (400 House Side/Uplight Shield, polished) (20w, High Voltage LED Emergency Driver, remote placement, for use with Platforms, 78w or less) (High-Low Motion Sensor/Photocell; 15° - 30' Sensor Mounting Height) (High-Low Motion Sensor/Photocell; 8' - 15' Sensor Mounting Height) (Button Photo Cell) (Reinforcing Neck Ring) (Surge Protector, 10kA & 10kV) (Twist Lock photo cell, includes receptacle & photo cell) 	*See Page 4 fd PA5151 PA5171 PA5621 PA5651 PA6211 PA6211 PA8031 PA8031 PA8521 PA8571 Column	PA8711 PA883 ⁷ PA883 ⁷ Mount or Style/	Size *See WM214 WM22 WM33 WM45 WM513 WM510 WM53 WM56 WM54 WM56	Page 4 for Sty 41 WM 51 11 31 61 11 11 01	yle/Size I8581
11, 12, 13, 14, 15 21, 22, 23, 24, 25 31, 32, 33, 34, 35 41, 42, 43, 44, 45 2 LENS CLT3 (Type III Clear Refractive Polycarbonate) CLT5 (Type V Clear Refractive Polycarbonate) 3 LIGHT SOURCE & WATTAGES P029LD4D (29w Platform; 400ma Driver) P046LD4D (46w Platform; 400ma Driver) P078LD4D (78w Platform; 400ma Driver)	HSS120 PHSS90 PHSS120 *EMG-LED200 HLMSPC-06 HLMSPC-10 PC RNR SP	 (120° House Side Shield, polished) (90° House Side/Uplight Shield, polished) (120° House Side/Uplight Shield, polished) (120° House Side/Uplight Shield, polished) (H20°, High Voltage LED Emergency Driver, remote placement, for use with Platforms, 78w or less) (High-Low Motion Sensor/Photocell; 15° - 30° Sensor Mounting Height) (High-Low Motion Sensor/Photocell; 8' - 15' Sensor Mounting Height) (Button Photo Cell) (Reinforcing Neck Ring) (Surge Protector, 10kA & 10kV) (Twist Lock photo cell, includes 	*See Page 4 fd PA5151 PA5171 PA5621 PA5651 PA6211 PA6211 PA8031 PA8031 PA8521 PA8571 Column *See Page 4 fd	PA8711 PA883 ⁷ PA883 ⁷ Mount or Style/	Size *See WM214 WM227 WM333 WM45 WM513 WM510 WM510 WM530 WM560 WM747 WM800	Page 4 for Sty 41 WM 51 11 31 61 11 11 01	yle/Size I8581
11, 12, 13, 14, 15 21, 22, 23, 24, 25 31, 32, 33, 34, 35 41, 42, 43, 44, 45 2 LENS CLT3 (Type III Clear Refractive Polycarbonate) CLT5 (Type V Clear Refractive Polycarbonate) 3 LIGHT SOURCE & WATTAGES P029LD4D (29w Platform; 400ma Driver) P046LD4D (46w Platform; 400ma Driver) P078LD4D (78w Platform; 400ma Driver)	HSS120 PHSS90 PHSS120 *EMG-LED200 HLMSPC-06 HLMSPC-10 PC RNR SP TLPC TL5 TL5 TL7	 (120° House Side Shield, polished) (90° House Side/Uplight Shield, polished) (120° House Side/Uplight Shield, polished) (120° House Side/Uplight Shield, polished) (400 House Side/Uplight Shield, polished) (400 House Side/Uplight Shield, polished) (400 House Side/Uplight Shield, polished) (410 House Side/Uplight Shield, polished) (510 House Lock receptacle) (510 House Lock receptacle) (510 House Lock receptacle) 	*See Page 4 fd PA5151 PA5171 PA5621 PA5651 PA6211 PA7911 PA8031 PA8521 PA8571 Column N *See Page 4 fd CM Column N	PA8711 PA883 ⁷ PA883 ⁷ Mount or Style/	Size *See WM214 WM222 WM333 WM457 WM510 WM510 WM530 WM530 WM530 WM540 WM540 WM800 Size	Page 4 for Sty 41 WM 51 11 31 61 11 11 01	yle/Size 18581 18831
11, 12, 13, 14, 15 21, 22, 23, 24, 25 31, 32, 33, 34, 35 41, 42, 43, 44, 45 2 LENS CLT3 (Type III Clear Refractive Polycarbonate) CLT5 (Type V Clear Refractive Polycarbonate) 3 LIGHT SOURCE & WATTAGES P029LD4D (29w Platform; 400ma Driver) P046LD4D (46w Platform; 400ma Driver) P078LD4D (78w Platform; 400ma Driver)	HSS120 PHSS90 PHSS120 *EMG-LED200 HLMSPC-06 HLMSPC-10 PC RNR SP TLPC TL5 TL5 TL7	(120° House Side Shield, polished) (90° House Side/Uplight Shield, polished) (120° House Side/Uplight Shield, polished) HV (20w, High Voltage LED Emergency Driver, remote placement, for use with Platforms, 78w or less) (High-Low Motion Sensor/Photocell; 15' - 30' Sensor Mounting Height) (High-Low Motion Sensor/Photocell; 8' - 15' Sensor Mounting Height) (Button Photo Cell) (Reinforcing Neck Ring) (Surge Protector, 10kA & 10kV) (Twist Lock photo cell, includes receptacle & photo cell) (5-pin Twist Lock receptacle)	*See Page 4 fd PA5151 PA5171 PA5621 PA5651 PA6211 PA7911 PA8031 PA8521 PA8571 Column N *See Page 4 fd CM Column N	Mount Mount Mount	Size *See WM214 WM222 WM333 WM45 WM510 WM510 WM530 WM530 WM530 WM540 WM540 WM800 Size FiNISHES	Page 4 for Sty 41 WM 11 WM 51 51 11 51 61 51 11 11 01 11 11 91 11 91 12 91 13 91 14 91 15 91 16 91 17 91 18 91 water Dates 91	yle/Size 18581 18831
11, 12, 13, 14, 15 21, 22, 23, 24, 25 31, 32, 33, 34, 35 41, 42, 43, 44, 45 2 LENS CLT3 (Type III Clear Refractive Polycarbonate) CLT5 (Type V Clear Refractive Polycarbonate) 3 LIGHT SOURCE & WATTAGES P029LD4D (29w Platform; 400ma Driver) P046LD4D (46w Platform; 400ma Driver) P078LD4D (78w Platform; 400ma Driver) P117LD4D (117w Platform; 400ma Driver) 4 OPTICS	HSS120 PHSS90 PHSS120 *EMG-LED200 HLMSPC-06 HLMSPC-10 PC RNR SP TLPC TL5 TL7 *For Emerge	 (120° House Side Shield, polished) (90° House Side/Uplight Shield, polished) (120° House Side/Uplight Shield, polished) (120° House Side/Uplight Shield, polished) (400 House Side/Uplight Shield, polished) (400 House Side/Uplight Shield, polished) (400 House Side/Uplight Shield, polished) (410 House Side/Uplight Shield, polished) (510 House Lock receptacle) (510 House Lock receptacle) (510 House Lock receptacle) 	*See Page 4 fd PA5151 PA5171 PA5621 PA5621 PA6211 PA6211 PA8031 PA8031 PA8521 PA8521 PA8571 Column *See Page 4 fd CM Column N 9 *Premiu Sander Color	Mount pr Style/ PA883 PA883 Mount for Style/ /ount	Size *See WM214 WM214 WM33 WM451 WM511 WM511 WM511	Page 4 for Sty 41 WM 11 WM 51 51 11 51 61 51 11 11 11 11	yle/Size 18581 188831 188831
11, 12, 13, 14, 15 21, 22, 23, 24, 25 31, 32, 33, 34, 35 41, 42, 43, 44, 45 2 LENS CLT3 (Type III Clear Refractive Polycarbonate) CLT5 (Type V Clear Refractive Polycarbonate) 3 LIGHT SOURCE & WATTAGES P029LD4D (29w Platform; 400ma Driver) P046LD4D (46w Platform; 400ma Driver) P078LD4D (78w Platform; 400ma Driver) P117LD4D (117w Platform, 400ma Driver) 4 OPTICS T2 (Type II)	HSS120 PHSS90 PHSS120 *EMG-LED200 HLMSPC-06 HLMSPC-10 PC RNR SP TLPC TL5 TL5 TL7	 (120° House Side Shield, polished) (90° House Side/Uplight Shield, polished) (120° House Side/Uplight Shield, polished) (120° House Side/Uplight Shield, polished) (400 House Side/Uplight Shield, polished) (400 House Side/Uplight Shield, polished) (400 House Side/Uplight Shield, polished) (410 House Side/Uplight Shield, polished) (50 House Side/Uplight Shield, polished) (410 House Side/Uplight Shield, polished) (410 House Side/Uplight Shield, polished) (410 House Side/Uplight Shield, polished) (50 House Side/Uplight Shield, polished) (410 House Side/Uplight Shield, polished) (411	*See Page 4 fd PA5151 PA5171 PA5621 PA5651 PA6211 PA8031 PA8031 PA8521 PA8571 Column *See Page 4 fd CM Column N	Mount or Style/ PA883 Mount or Style/ /ount	Size *See WM214 WM222 WM333 WM457 WM510 WM510 WM560	Page 4 for Sty 41 WM 51 WM 51 51 51 11 51 61 51 11 11 11 11	s solution s
11, 12, 13, 14, 15 21, 22, 23, 24, 25 31, 32, 33, 34, 35 41, 42, 43, 44, 45 2 LENS CLT3 (Type III Clear Refractive Polycarbonate) CLT5 (Type V Clear Refractive Polycarbonate) 3 LIGHT SOURCE & WATTAGES P029LD4D (29w Platform; 400ma Driver) P046LD4D (46w Platform; 400ma Driver) P078LD4D (78w Platform; 400ma Driver) P117LD4D (117w Platform; 400ma Driver) 4 OPTICS	HSS120 PHSS90 PHSS120 *EMG-LED200 HLMSPC-06 HLMSPC-10 PC RNR SP TLPC TL5 TL7 *For Emerge	(120° House Side Shield, polished) (90° House Side/Uplight Shield, polished) (120° House Side/Uplight Shield, polished) (120° House Side/Uplight Shield, polished) HV (20w, High Voltage LED Emergency Driver, remote placement, for use with Platforms, 78w or less) (High-Low Motion Sensor/Photocell; 15' - 30' Sensor Mounting Height) (High-Low Motion Sensor/Photocell; 8' - 15' Sensor Mounting Height) (Button Photo Cell) (Reinforcing Neck Ring) (Surge Protector, 10kA & 10kV) (Twist Lock photo cell, includes receptacle & photo cell) (5-pin Twist Lock receptacle) (7-pin Twist Lock receptacle) ency lumen output data, see	*See Page 4 fd PA5151 PA5171 PA5621 PA5651 PA6211 PA7911 PA8031 PA8031 PA8521 PA8571 Column N Seder Column N Seder Column N Seder Column N	Mount PA883 PA883 Mount for Style/ Mount Mount In Standard Grass In 10 11 12 13	Size *See WM214 WM214 WM33 WM451 WM511 WM513 WM511 WM513 WM553 WM553 WM556 WM556 WM556 WM556 WM556 WM566 WM557 WM566 WM566 WM566 WM567 WM566 WM566 WM741 WM60 WM566 WM566 WM741 WM60 WM60 WM70 WM60 WM70 WM60 WM70 WM70 WM70 WM70 WM70 WM70	Page 4 for Sty 41 WN 11 WN 51 51 11 51 52 51 53 51 54 51 <td>yle/Size 18581 18831 188</td>	yle/Size 18581 18831 188
11, 12, 13, 14, 15 21, 22, 23, 24, 25 31, 32, 33, 34, 35 41, 42, 43, 44, 45 2 LENS CLT3 (Type III Clear Refractive Polycarbonate) CLT5 (Type V Clear Refractive Polycarbonate) 3 LIGHT SOURCE & WATTAGES P029LD4D (29w Platform; 400ma Driver) P046LD4D (46w Platform; 400ma Driver) P078LD4D (78w Platform; 400ma Driver) P117LD4D (117w Platform, 400ma Driver) 4 OPTICS T2 (Type II)	HSS120 PHSS90 PHSS90 PHSS120 *EMG-LED200 HLMSPC-06 HLMSPC-10 PC RNR SP TLPC TL5 TL5 TL5 TL5 TL5 TL5 TL5 TL7 *For Emerge Resources se	(120° House Side Shield, polished) (90° House Side/Uplight Shield, polished) (120° House Side/Uplight Shield, polished) HV (20w, High Voltage LED Emergency Driver, remote placement, for use with Platforms, 78w or less) (High-Low Motion Sensor/Photocell; 15' - 30' Sensor Mounting Height) (High-Low Motion Sensor/Photocell; 8' - 15' Sensor Mounting Height) (Button Photo Cell) (Reinforcing Neck Ring) (Surge Protector, 10kA & 10kV) (Twist Lock photo cell, includes receptacle & photo cell) (5-pin Twist Lock receptacle) (7-pin Twist Lock receptacle) ency lumen output data, see enction at www.ANPlighting.com.	*See Page 4 fd PA5151 PA5171 PA5621 PA5621 PA6211 PA6211 PA8031 PA8031 PA8521 PA8571 Column N *See Page 4 fd CM Column N 9 *Premiu Suddet Clars	Mount pr Style/ PA883 PA883 Mount for Style/ Aount Mount Mount In In In In In In In In In In In In	Size *See WM214 WM214 WM33 WM451 WM511 WM513 WM511 WM513 WM511 WM513 WM511 WM516 WM511 WM513 WM511 WM513 WM511 WM513 WM511 WM513 WM511 WM514 WM511 WM513 WM511 WM513 WM511 WM514 WM511	Page 4 for Sty 41 WN 11 WN 51 51 11 51 61 51 11 51 11 51 11 51 11 51 11 51 11 51 11 51 11 51 11 51 12 51 13 51 14 51 51 51 51 51 51 51 51 51 51 51 51 51 51 51 51 51 51 51 51 51 51 51 51 51 52 51 53 51 54 51 54 51 54 51 <td>yle/Size 18581 18831 1885 1895 189</td>	yle/Size 18581 18831 1885 1895 189
11, 12, 13, 14, 15 21, 22, 23, 24, 25 31, 32, 33, 34, 35 41, 42, 43, 44, 45 2 LENS CLT3 (Type III Clear Refractive Polycarbonate) CLT5 (Type V Clear Refractive Polycarbonate) 3 LIGHT SOURCE & WATTAGES P029LD4D (29w Platform; 400ma Driver) P046LD4D (46w Platform; 400ma Driver) P078LD4D (78w Platform; 400ma Driver) P117LD4D (117w Platform, 400ma Driver) 4 OPTICS T2 (Type II) T3 (Type III)	HSS120 PHSS90 PHSS90 *EMG-LED20 HLMSPC-06 HLMSPC-10 PC RNR SP TLPC TL5 TL7 *For Emerg *For Emerg	(120° House Side Shield, polished) (90° House Side/Uplight Shield, polished) (120° House Side/Uplight Shield, polished) HV (20w, High Voltage LED Emergency Driver, remote placement, for use with Platforms, 78w or less) (High-Low Motion Sensor/Photocell; 15' - 30' Sensor Mounting Height) (High-Low Motion Sensor/Photocell; 8' - 15' Sensor Mounting Height) (Button Photo Cell) (Reinforcing Neck Ring) (Surge Protector, 10kA & 10kV) (Twist Lock photo cell, includes receptacle & photo cell) (5-pin Twist Lock receptacle) (7-pin Twist Lock receptacle) ency lumen output data, see NoPTIONAL FINIALS See Page 3 for Style/Size	*See Page 4 for PA5151 PA5171 PA5411 PA5621 PA5651 PA6211 PA7911 PA8031 PA8521 PA8571 Column N Setter Coirs Aspen Green Com Column N Setter Coirs Aspen Green Cantaloupe Lilac Putty Raw Unfinished	Mount PA883 PA893 PA883	Size *See WM214 WM214 WM33 WM451 WM511 WM513 WM511 WM513 WM553 WM553 WM556 WM556 WM556 WM556 WM556 WM566 WM557 WM566 WM566 WM566 WM567 WM566 WM566 WM741 WM60 WM60 Size Z Marrie WM80 WM60 X X X WM741 X WM742 X WM741 X WM741 X WM741 X WM741 X WM741 X WM741 X	Page 4 for Sty 41 WN 41 WN 51 51 52 51 53 51 54 51 54 51 54	yle/Size 18581 18831 18831 5831 5831 5831 594 594 51 51 51 51 52 52 52 53 53 53 56 56 56 56 56 56 56 56
11, 12, 13, 14, 15 21, 22, 23, 24, 25 31, 32, 33, 34, 35 41, 42, 43, 44, 45 2 LENS CLT3 (Type III Clear Refractive Polycarbonate) CLT5 (Type V Clear Refractive Polycarbonate) 3 LIGHT SOURCE & WATTAGES P029LD4D (29w Platform; 400ma Driver) P046LD4D (46w Platform; 400ma Driver) P078LD4D (78w Platform; 400ma Driver) P17LD4D (117w Platform; 400ma Driver) 4 OPTICS T2 (Type II) T3 (Type III) T3 (Type V)	HSS120 PHSS90 PHSS90 *EMG-LED20 HLMSPC-06 HLMSPC-10 PC RNR SP TLPC TL5 TL7 *For Emerg *For Emerg	(120° House Side Shield, polished) (90° House Side/Uplight Shield, polished) (120° House Side/Uplight Shield, polished) (120° House Side/Uplight Shield, polished) HV (20w, High Voltage LED Emergency Driver, remote placement, for use with Platforms, 78w or less) (High-Low Motion Sensor/Photocell; 15' - 30' Sensor Mounting Height) (High-Low Motion Sensor/Photocell; 8' - 15' Sensor Mounting Height) (Button Photo Cell) (Reinforcing Neck Ring) (Surge Protector, 10kA & 10kV) (Twist Lock photo cell, includes receptacle & photo cell) (5-pin Twist Lock receptacle) (7-pin Twist Lock receptacle) ency lumen output data, see PTIONAL FINIALS See Page 3 for Style/Size , FIN05, FIN06, FIN10, FIN12, FIN15,	*See Page 4 fo PA5151 PA5151 PA55171 PA5651 PA6211 PA6211 PA8031 PA8031 PA8521 PA8521 PA8571 Column *See Page 4 fo CM Column N Suster Clar Suster Clar Suster Clar CM Column N	m Style/ PA8711 PA8831 PA88331 PA88331 Mount Standard Grads Mount Standard Grads 10 11 112 13 40 41 42 43	Size *See WM214 WM214 WM33 WM35 WM512 WM512 WM512	Page 4 for Sty 41 WM 11 WM 51 51 52 52 53 53 54 54 54 54 54 54 55 54 56 54 57 54 <td>yle/Size 18581 18831 189311 189311 189311 18931 18931 18931 18931 18931 199</td>	yle/Size 18581 18831 189311 189311 189311 18931 18931 18931 18931 18931 199
11, 12, 13, 14, 15 21, 22, 23, 24, 25 31, 32, 33, 34, 35 41, 42, 43, 44, 45 2 LENS CLT3 (Type III Clear Refractive Polycarbonate) CLT5 (Type V Clear Refractive Polycarbonate) 3 LIGHT SOURCE & WATTAGES P029LD4D (29w Platform; 400ma Driver) P046LD4D (46w Platform; 400ma Driver) P078LD4D (78w Platform; 400ma Driver) P117LD4D (117w Platform, 400ma Driver) 4 OPTICS T2 (Type II) T3 (Type III)	HSS120 PHSS90 PHSS90 *EMG-LED200 HLMSPC-06 HLMSPC-10 PC RNR SP TLPC TL5 TL7 *For Emerg Resources se 7	(120° House Side Shield, polished) (90° House Side/Uplight Shield, polished) (120° House Side/Uplight Shield, polished) (120° House Side/Uplight Shield, polished) HV (20w, High Voltage LED Emergency Driver, remote placement, for use with Platforms, 78w or less) (High-Low Motion Sensor/Photocell; 15' - 30' Sensor Mounting Height) (High-Low Motion Sensor/Photocell; 8' - 15' Sensor Mounting Height) (Button Photo Cell) (Reinforcing Neck Ring) (Surge Protector, 10kA & 10kV) (Twist Lock photo cell, includes receptacle & photo cell) (5-pin Twist Lock receptacle) (7-pin Twist Lock receptacle) ency lumen output data, see PTIONAL FINIALS See Page 3 for Style/Size , FIN05, FIN06, FIN10, FIN12, FIN15,	*See Page 4 fd PA5151 PA5171 PA5411 PA5621 PA5651 PA6211 PA7911 PA8031 PA8031 PA8521 PA8571 Column N *See Page 4 fd CM Column N Statter Color Aspen Green Cantaloupe Lilac Forest Green Bight Red White	Mount PA883 PA893 PA885 PA885 PA885 PA865 PA865	Size *See WM214 WM214 WM33 WM451 WM511 WM513 WM511 WM511 WM611 WM611 WM611 WM611 WM611 Paintel 1 WM611 Paintel 1 WM611 Paintel 1 WM611 Paintel 1 WM611 Wattel 1 WM611 Wattel 1	Page 4 for Sty 41 WN 41 WN 11 WN 51 51 111 51 52 51 53 51 54 51 54 51 5	yle/Size 18581 18831 189311 189311 189311 18931 18931 18931 199511 199511 1
11, 12, 13, 14, 15 21, 22, 23, 24, 25 31, 32, 33, 34, 35 41, 42, 43, 44, 45 2 LENS CLT3 (Type III Clear Refractive Polycarbonate) CLT5 (Type V Clear Refractive Polycarbonate) 3 LIGHT SOURCE & WATTAGES P029LD4D (29w Platform; 400ma Driver) P046LD4D (46w Platform; 400ma Driver) P078LD4D (78w Platform; 400ma Driver) P117LD4D (117w Platform, 400ma Driver) 4 OPTICS T2 (Type II) T3 (Type III) T5 (Type V)	HSS120 PHSS90 PHSS90 *EMG-LED200 HLMSPC-06 HLMSPC-10 PC RNR SP TLPC TL5 TL7 *For Emerg Resources se 7	(120° House Side Shield, polished) (90° House Side/Uplight Shield, polished) (120° House Side/Uplight Shield, polished) (120° House Side/Uplight Shield, polished) HV (20w, High Voltage LED Emergency Driver, remote placement, for use with Platforms, 78w or less) (High-Low Motion Sensor/Photocell; 15' - 30' Sensor Mounting Height) (High-Low Motion Sensor/Photocell; 8' - 15' Sensor Mounting Height) (Button Photo Cell) (Reinforcing Neck Ring) (Surge Protector, 10kA & 10kV) (Twist Lock photo cell, includes receptacle & photo cell) (5-pin Twist Lock receptacle) (7-pin Twist Lock receptacle) ency lumen output data, see PTIONAL FINIALS See Page 3 for Style/Size , FIN05, FIN06, FIN10, FIN12, FIN15,	*See Page 4 fd PA5151 PA5151 PA55171 PA5621 PA5651 PA6211 PA8031 PA8031 PA8031 PA8521 PA8571 Column N *See Page 4 fd CM Column N 9 ***********************************	Mount PA883 PA893 PA883	Size *See WM214 WM214 WM33 WM451 WM511 WM511 WM511 Swert I111 Painted C WM511 Westwert I111<	Page 4 for Sty 41 WM 51 WM 51 11 11 31 51 11 11 11 11 11 11 11 11 11 11 11 11 1	yle/Size 18581 188831 188831 188831 188831 188831 188831 188831 18833 18933 18935 18935 18935 18935 18935 18935 18935 18935 18935 18935 18935 18935 18935 18935 18935 18935 18935 18955 189555 189555 189555 189555 189555 189555 189555 189555
11, 12, 13, 14, 15 21, 22, 23, 24, 25 31, 32, 33, 34, 35 41, 42, 43, 44, 45 2 LENS CLT3 (Type III Clear Refractive Polycarbonate) CLT5 (Type V Clear Refractive Polycarbonate) 3 LIGHT SOURCE & WATTAGES P029LD4D (29w Platform; 400ma Driver) P046LD4D (46w Platform; 400ma Driver) P078LD4D (78w Platform; 400ma Driver) P117LD4D (117w Platform, 400ma Driver) 4 OPTICS T2 (Type III) T3 (Type III) T5 (Type V)	HSS120 PHSS90 PHSS90 *EMG-LED200 HLMSPC-06 HLMSPC-10 PC RNR SP TLPC TL5 TL7 *For Emerg Resources se 7	(120° House Side Shield, polished) (90° House Side/Uplight Shield, polished) (120° House Side/Uplight Shield, polished) (120° House Side/Uplight Shield, polished) HV (20w, High Voltage LED Emergency Driver, remote placement, for use with Platforms, 78w or less) (High-Low Motion Sensor/Photocell; 15' - 30' Sensor Mounting Height) (High-Low Motion Sensor/Photocell; 8' - 15' Sensor Mounting Height) (Button Photo Cell) (Reinforcing Neck Ring) (Surge Protector, 10kA & 10kV) (Twist Lock photo cell, includes receptacle & photo cell) (5-pin Twist Lock receptacle) (7-pin Twist Lock receptacle) ency lumen output data, see PTIONAL FINIALS See Page 3 for Style/Size , FIN05, FIN06, FIN10, FIN12, FIN15,	*See Page 4 fd PA5151 PA5171 PA5411 PA5621 PA5651 PA6211 PA7911 PA8031 PA8031 PA8521 PA8571 Column N *See Page 4 fd CM Column N Statter Color Aspen Green Cantaloupe Lilac Forest Green Bight Red White	Mount PA883 PA893 PA885 PA885 PA885 PA865 PA865	Size *See WM214 WM214 WM33 WM45 WM510 WM510 WM500 WM500 Size WM501 MM60 WM501 WM501 WM501 WM502 WM501 WM501 WM501 WM502 WM501 WM503 WM501 WM504 WM501 WM505 WM501 WM501 WM501 WM501 WM501 WM501 WM501 WM501 WM501 WM501 WM501 WM501	Page 4 for Sty 41 WN 41 WN 11 WN 51 51 111 51 52 51 53 51 54 51 54 51 5	yle/Size 18581 18831 189311 189311 189311 18931 18931 18931 199511 199511 1
11, 12, 13, 14, 15 21, 22, 23, 24, 25 31, 32, 33, 34, 35 41, 42, 43, 44, 45 2 LENS CLT3 (Type III Clear Refractive Polycarbonate) CLT5 (Type V Clear Refractive Polycarbonate) 3 LIGHT SOURCE & WATTAGES P029LD4D (29w Platform; 400ma Driver) P046LD4D (46w Platform; 400ma Driver) P078LD4D (78w Platform; 400ma Driver) P117LD4D (117w Platform, 400ma Driver) 4 OPTICS T2 (Type III) T3 (Type III) T5 (Type V)	HSS120 PHSS90 PHSS90 *EMG-LED200 HLMSPC-06 HLMSPC-10 PC RNR SP TLPC TL5 TL7 *For Emerg Resources se 7	(120° House Side Shield, polished) (90° House Side/Uplight Shield, polished) (120° House Side/Uplight Shield, polished) (120° House Side/Uplight Shield, polished) HV (20w, High Voltage LED Emergency Driver, remote placement, for use with Platforms, 78w or less) (High-Low Motion Sensor/Photocell; 15' - 30' Sensor Mounting Height) (High-Low Motion Sensor/Photocell; 8' - 15' Sensor Mounting Height) (Button Photo Cell) (Reinforcing Neck Ring) (Surge Protector, 10kA & 10kV) (Twist Lock photo cell, includes receptacle & photo cell) (5-pin Twist Lock receptacle) (7-pin Twist Lock receptacle) ency lumen output data, see PTIONAL FINIALS See Page 3 for Style/Size , FIN05, FIN06, FIN10, FIN12, FIN15,	*See Page 4 fd PA5151 PA5151 PA55171 PA5621 PA5651 PA6211 PA8031 PA8031 PA8521 PA8521 PA8571 Column *See Page 4 fd CM Column N Seder Column N	Mount PA883 PA893 PA883	Size *See WM214 WM214 WM33 WM451 WM511 WM511 WM511	Page 4 for Style WIN 41 WIN 11 WIN 51 51 111 51 51 51 <td< td=""><td>yle/SiZe 18581 18831 18831 1883 101 101 101 101 101 101 101 10</td></td<>	yle/SiZe 18581 18831 18831 1883 101 101 101 101 101 101 101 10

05312021

Project:

Customer:

•

Fixture Type: _____ Quantity: _____

LED PERFORMANCE

PLATFORM					
LED Wattage	ССТ	Typical Luminous Flux	System Wattage	Typical Efficacy	
29W	2700K	2670	30w	89	
	3000K	2670	30w	89	
	3500K	3209	30w	107	
	4000K	3465	30w	116	
46W	2700K	4004	46w	87	
	3000K	4004	46w	87	
	3500K	4814	46w	105	
	4000K	5197	46w	115	
78W	2700K	7041	80w	88	
	3000K	7041	80w	88	
	3500K	8464	80w	106	
	4000K	9138	80w	114	
117W	2700K	10561	120w	88	
	3000K	10561	120w	88	
	3500K	12696	120w	106	
	4000K	13707	120w	114	

PLATFORM SPECIFICATION

- Efficacy ranges from 87-116 lumens per watt
- Customized lens precisely directs the light
- Operating temperate of -30C to 55C
- . Life: L70 is 60,000 hours

٠

•

. . • • . . .

- PLATFORM CCT: 2700K, 3000K, 3500K and 4000K . . CRI: > 70
- Parallel circuitry ensures consistent light output in the event of single LED failure .

DRIVER SPECIFICATION
Operates at 400mA
Dimmable down to 10%
Built in surge protection
Constant current output 50/60HZ
Driver Efficiency > 90% power factor above 99%
120 - 277 volts
0-10v dimming protocol is standard

PLATFORM LISTINGS

- Fully compliant with the RoHS Directive ٠
 - Certifications: ETL
- Rated IP65 with an optional IP66 rating

WARRANTY

See www.ANPlighting.com for complete fixture warranty.

LED warranty information

7 year limited warranty* on Platform LED engines •

. 5 year limited warranty* on Platform Drivers

*Limited Warranty: A typical year is defined as 4380 hours of operation. Failure defined as more than 10% of the total platform LED's not operating.

ACCESSORIES



HSS90 & HSS120





TL5 & TL7

PHSS90 & PHSS120



EMG-LED 20HV



HLMSPC-06 & HLMSPC-10

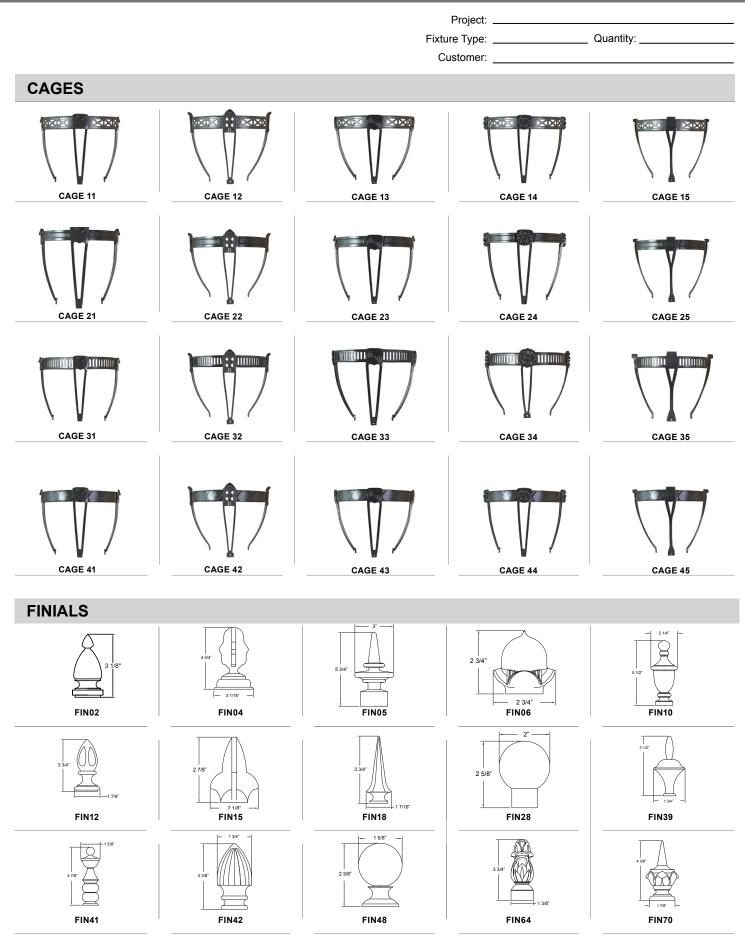


PC



RNR

05312021



© 2021 ANP Lighting. All rights reserved. These specifications are intended for general purposes only. ANP reserves the right to change material or design, without prior notice, in a continuing effort to upgrade its products.

05312021

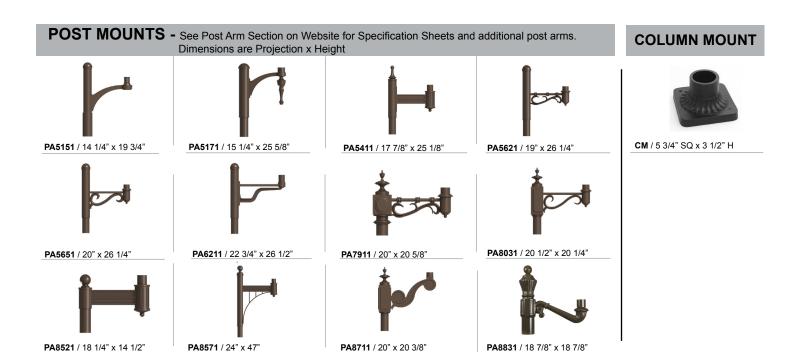
1-800-548-3227

ANPlighting.com


Project: _____

Customer:

Fixture Type: _____ Quantity: _____



WALL MOUNTS - See Wall Mount Section on Website for Specification Sheets and additional wall mount arms. Dimensions are Projection x Height.



WM2141 /18" x 12 3/16"



WM5311 / 10 7/8" x 9 3/4"



WM5601 / 17 7/8" x 14"







WM7411 / 14" x 15 3/4"

WM4511 / 17" x 8"



WM8011 / 18 1/4" x 16 3/8"



WM8581 / 17 1/8" x 17 1/2"



WM5161 / 15 3/4" x 17 3/4"



WM8831 / 17 1/4" x 16 3/8"