		Project:						
					Quantity:			
		Customer:				-		
	3/8"→ Fitter: Fitter is durable 356 cast aluminum. All hardware provided shall be stainless			Electrical: Approximately 12" of pull wire extends from luminaire. Additional pull wire provided for				
32 1/8"	steel or zinc plated steel. Acorn Globes Acorn Globes available in clear stip stipple. Fixture Mounting: Post Mount: Post Cap with set scre Fits 3" and 4" poles. Drivers: Universal voltage 120-277 is standd dimming is standard for LED platfor See page 2 table for LED engine al specs, voltage and dimming protoc			post mount arms and wall mounts. Finish: A polyester powder coat high quality finish is electro-statically applied and baked at 430° for exceptional durability and color retention. Products undergo an intensive five-step cleansing and pretreatment process for maximum paint adhesion.				
			ms. nd driver	. withstands up to 3000 hours of continuous s spray, comes with a 5-year warranty and is Iriver available in either a textured or gloss surfac			s salt s ace.	
	.5 lbs	atalog Logic LF1043, 12, CL, P078LD4D	, <u>T5</u> 40K -	PC	- FI	N02 - WM2	141 -	72
EPA: 1.7	L	uminaire Cage Lens Light Source Series & Wattage	Optic CCT	Accessori	ies	Finial Mountin	g F	inish
Catalog Number 1	2	3 4 5 6	7			8	9	
1 OPTIONAL CAGES	6	ACCESSORIES	8	MOUI	NTIN	G SOURCE		
See Page 3 for Style/Design	HSS90	(90° House Side Shield, polished)				Wall Moun	t Arms	
			POSTINO	unt Arms		vvali iviouli		
11, 12, 13, 14, 15	HSS120	(120° House Side Shield, polished)	*See Page 4			*See Page 4 for	r Style/S	
11, 12, 13, 14, 15 21, 22, 23, 24, 25	HSS120 PHSS90	(120° House Side Shield, polished) (90° House Side/Uplight Shield, polished)	*See Page 4 PA5151	for Style/ PA8711	Size	*See Page 4 for WM2141	r Style/S WM858	1
			*See Page 4 PA5151 PA5171	for Style/	Size	*See Page 4 for WM2141 WM2211	r Style/S	1
21, 22, 23, 24, 25	PHSS90 PHSS120	(90° House Side/Uplight Shield, polished) (120° House Side/Uplight Shield, polished) HV (20w, High Voltage LED Emergency	*See Page 4 PA5151 PA5171 PA5411	for Style/ PA8711	Size	*See Page 4 for WM2141 WM2211 WM3351	r Style/S WM858	1
21, 22, 23, 24, 25 31, 32, 33, 34, 35 41, 42, 43, 44, 45	PHSS90 PHSS120	(90° House Side/Uplight Shield, polished) (120° House Side/Uplight Shield, polished)	*See Page 4 PA5151 PA5171 PA5411 PA5621	for Style/ PA8711	Size	*See Page 4 for WM2141 WM2211 WM3351 WM4511	r Style/S WM858	1
21, 22, 23, 24, 25 31, 32, 33, 34, 35	PHSS90 PHSS120	 (90° House Side/Uplight Shield, polished) (120° House Side/Uplight Shield, polished) HV (20w, High Voltage LED Emergency Driver, remote placement, for use with Platforms, 78w or less) 	*See Page 4 PA5151 PA5171 PA5411 PA5621 PA5651	for Style/ PA8711	Size	*See Page 4 for WM2141 WM2211 WM3351 WM4511 WM5131	r Style/S WM858	1
21, 22, 23, 24, 25 31, 32, 33, 34, 35 41, 42, 43, 44, 45	PHSS90 PHSS120 *EMG-LED20	 (90° House Side/Uplight Shield, polished) (120° House Side/Uplight Shield, polished) HV (20w, High Voltage LED Emergency Driver, remote placement, for use with Platforms, 78w or less) (High-Low Motion Sensor/Photocell; 15' - 30' Sensor Mounting Height) (High-Low Motion Sensor/Photocell; 	*See Page 4 PA5151 PA5171 PA5411 PA5621 PA5651 PA6211	for Style/ PA8711	Size	*See Page 4 for WM2141 WM2211 WM3351 WM4511 WM5131 WM5161	r Style/S WM858	1
21, 22, 23, 24, 25 31, 32, 33, 34, 35 41, 42, 43, 44, 45 2 LENS	PHSS90 PHSS120 *EMG-LED20 HLMSPC-06 HLMSPC-10	 (90° House Side/Uplight Shield, polished) (120° House Side/Uplight Shield, polished) HV (20w, High Voltage LED Emergency Driver, remote placement, for use with Platforms, 78w or less) (High-Low Motion Sensor/Photocell; 15' - 30' Sensor Mounting Height) (High-Low Motion Sensor/Photocell; 8' - 15' Sensor Mounting Height) 	*See Page 4 PA5151 PA5171 PA5411 PA5621 PA5651 PA6211 PA7911	for Style/ PA8711	Size	*See Page 4 for WM2141 WM2211 WM3351 WM4511 WM5131 WM5161 WM5311	r Style/S WM858	1
21, 22, 23, 24, 25 31, 32, 33, 34, 35 41, 42, 43, 44, 45 2 LENS CL (Clear Stipple Polycarbonate) WH (White Stipple Polycarbonate)	PHSS90 PHSS120 *EMG-LED20 HLMSPC-06 HLMSPC-10 PC	 (90° House Side/Uplight Shield, polished) (120° House Side/Uplight Shield, polished) HV (20w, High Voltage LED Emergency Driver, remote placement, for use with Platforms, 78w or less) (High-Low Motion Sensor/Photocell; 15' - 30' Sensor Mounting Height) (High-Low Motion Sensor/Photocell; 8' - 15' Sensor Mounting Height) (Button Photo Cell) 	*See Page 4 PA5151 PA5171 PA5411 PA5621 PA5651 PA6211	for Style/ PA8711	Size	*See Page 4 for WM2141 WM2211 WM3351 WM4511 WM5131 WM5161	r Style/S WM858	1
21, 22, 23, 24, 25 31, 32, 33, 34, 35 41, 42, 43, 44, 45 2 LENS CL (Clear Stipple Polycarbonate) WH (White Stipple Polycarbonate) 3 LIGHT SOURCE & WATTAGES	PHSS90 PHSS120 *EMG-LED20 HLMSPC-06 HLMSPC-10 PC RNR	 (90° House Side/Uplight Shield, polished) (120° House Side/Uplight Shield, polished) (HV (20w, High Voltage LED Emergency Driver, remote placement, for use with Platforms, 78w or less) (High-Low Motion Sensor/Photocell; 15° - 30' Sensor Mounting Height) (High-Low Motion Sensor/Photocell; 8' - 15' Sensor Mounting Height) (Button Photo Cell) (Reinforcing Neck Ring) 	*See Page 4 PA5151 PA5171 PA5411 PA5621 PA5651 PA6211 PA7911 PA8031	for Style/ PA8711	Size	*See Page 4 for WM2141 WM2211 WM3351 WM4511 WM5131 WM5161 WM5311 WM5601	r Style/S WM858	1
21, 22, 23, 24, 25 31, 32, 33, 34, 35 41, 42, 43, 44, 45 2 LENS CL (Clear Stipple Polycarbonate) WH (White Stipple Polycarbonate) 3 LIGHT SOURCE & WATTAGES P029LD4D (29w Platform; 400ma Driver)	PHSS90 PHSS120 *EMG-LED20 HLMSPC-06 HLMSPC-10 PC RNR SP	 (90° House Side/Uplight Shield, polished) (120° House Side/Uplight Shield, polished) (HV (20w, High Voltage LED Emergency Driver, remote placement, for use with Platforms, 78w or less) (High-Low Motion Sensor/Photocell; 15' - 30' Sensor Mounting Height) (High-Low Motion Sensor/Photocell; 8' - 15' Sensor Mounting Height) (Button Photo Cell) (Reinforcing Neck Ring) (Surge Protector, 10kA & 10kV) 	*See Page 4 PA5151 PA5171 PA5621 PA5651 PA6211 PA7911 PA8031 PA8521 PA8571 Column	for Style/ PA8711 PA8831	Size	*See Page 4 for WM2141 WM2211 WM3351 WM4511 WM5131 WM5161 WM5311 WM5601 WM7411	r Style/S WM858	1
21, 22, 23, 24, 25 31, 32, 33, 34, 35 41, 42, 43, 44, 45 2 LENS CL (Clear Stipple Polycarbonate) WH (White Stipple Polycarbonate) 3 LIGHT SOURCE & WATTAGES	PHSS90 PHSS120 *EMG-LED20 HLMSPC-06 HLMSPC-10 PC RNR	 (90° House Side/Uplight Shield, polished) (120° House Side/Uplight Shield, polished) (HV (20w, High Voltage LED Emergency Driver, remote placement, for use with Platforms, 78w or less) (High-Low Motion Sensor/Photocell; 15° - 30' Sensor Mounting Height) (High-Low Motion Sensor/Photocell; 8' - 15' Sensor Mounting Height) (Button Photo Cell) (Reinforcing Neck Ring) 	*See Page 4 PA5151 PA5171 PA5621 PA5651 PA6211 PA7911 PA8031 PA8521 PA8571 Column *See Page 4	for Style/ PA8711 PA8831 PA8831 n Mount for Style/	Size	*See Page 4 for WM2141 WM2211 WM3351 WM4511 WM5131 WM5161 WM5311 WM5601 WM7411	r Style/S WM858	1
21, 22, 23, 24, 25 31, 32, 33, 34, 35 41, 42, 43, 44, 45 2 LENS CL (Clear Stipple Polycarbonate) WH (White Stipple Polycarbonate) 3 LIGHT SOURCE & WATTAGES P029LD4D (29w Platform; 400ma Driver)	PHSS90 PHSS120 *EMG-LED20 HLMSPC-06 HLMSPC-10 PC RNR SP	 (90° House Side/Uplight Shield, polished) (120° House Side/Uplight Shield, polished) (H20°, High Voltage LED Emergency Driver, remote placement, for use with Platforms, 78w or less) (High-Low Motion Sensor/Photocell; 15° - 30' Sensor Mounting Height) (High-Low Motion Sensor/Photocell; 8' - 15' Sensor Mounting Height) (Button Photo Cell) (Reinforcing Neck Ring) (Surge Protector, 10kA & 10kV) (Twist Lock photo cell, includes 	*See Page 4 PA5151 PA5171 PA5621 PA5651 PA6211 PA7911 PA8031 PA8521 PA8571 Column	for Style/ PA8711 PA8831 PA8831 n Mount for Style/	Size	*See Page 4 for WM2141 WM2211 WM3351 WM4511 WM5131 WM5161 WM5311 WM5601 WM7411	r Style/S WM858	1
21, 22, 23, 24, 25 31, 32, 33, 34, 35 41, 42, 43, 44, 45 2 LENS CL (Clear Stipple Polycarbonate) WH (White Stipple Polycarbonate) 3 LIGHT SOURCE & WATTAGES P029LD4D (29w Platform; 400ma Driver) P046LD4D (46w Platform; 400ma Driver)	PHSS90 PHSS120 *EMG-LED20 HLMSPC-06 HLMSPC-10 PC RNR SP TLPC TL5 TL5 TL7	 (90° House Side/Uplight Shield, polished) (120° House Side/Uplight Shield, polished) (H20w, High Voltage LED Emergency Driver, remote placement, for use with Platforms, 78w or less) (High-Low Motion Sensor/Photocell; 15' - 30' Sensor Mounting Height) (High-Low Motion Sensor/Photocell; 8' - 15' Sensor Mounting Height) (Button Photo Cell) (Reinforcing Neck Ring) (Surge Protector, 10kA & 10kV) (Twist Lock photo cell, includes receptacle & photo cell) (5-pin Twist Lock receptacle) (7-pin Twist Lock receptacle) 	*See Page 4 PA5151 PA5171 PA5621 PA5621 PA5651 PA6211 PA7911 PA8031 PA8521 PA8571 Column *See Page 4 CM Column	for Style/ PA8711 PA8831 PA8831 for Style/ Mount	Size	*See Page 4 for WM2141 WM2211 WM3351 WM4511 WM5161 WM5161 WM5601 WM7411 WM8011	r Style/S WM858 WM883	1
21, 22, 23, 24, 25 31, 32, 33, 34, 35 41, 42, 43, 44, 45 2 LENS CL (Clear Stipple Polycarbonate) WH (White Stipple Polycarbonate) 3 LIGHT SOURCE & WATTAGES P029LD4D (29w Platform; 400ma Driver) P046LD4D (46w Platform; 400ma Driver) P078LD4D (78w Platform; 400ma Driver) P17LD4D (117w Platform; 400ma Driver)	PHSS90 PHSS120 *EMG-LED20 HLMSPC-06 HLMSPC-10 PC RNR SP TLPC TL5 TL5 TL7	 (90° House Side/Uplight Shield, polished) (120° House Side/Uplight Shield, polished) (HV (20w, High Voltage LED Emergency Driver, remote placement, for use with Platforms, 78w or less) (High-Low Motion Sensor/Photocell; 15' - 30' Sensor Mounting Height) (High-Low Motion Sensor/Photocell; 8' - 15' Sensor Mounting Height) (Button Photo Cell) (Reinforcing Neck Ring) (Surge Protector, 10kA & 10kV) (Twist Lock photo cell, includes receptacle & photo cell) (5-pin Twist Lock receptacle) 	*See Page 4 PA5151 PA5171 PA5621 PA5621 PA5651 PA6211 PA7911 PA8031 PA8521 PA8571 Column *See Page 4 CM Column 9 *Prem	for Style/ PA8711 PA8831 PA8831 n Mount for Style/	Size Size FIN Inte Grad	*See Page 4 for WM2141 WM2211 WM3351 WM4511 WM5161 WM5601 WM5601 WM7411 WM8011	Narges Standard	11 11 11
21, 22, 23, 24, 25 31, 32, 33, 34, 35 41, 42, 43, 44, 45 2 LENS CL (Clear Stipple Polycarbonate) WH (White Stipple Polycarbonate) 3 LIGHT SOURCE & WATTAGES P029LD4D (29w Platform; 400ma Driver) P046LD4D (46w Platform; 400ma Driver) P078LD4D (78w Platform; 400ma Driver)	PHSS90 PHSS120 *EMG-LED20 HLMSPC-06 HLMSPC-10 PC RNR SP TLPC TL5 TL5 TL7	 (90° House Side/Uplight Shield, polished) (120° House Side/Uplight Shield, polished) (H20w, High Voltage LED Emergency Driver, remote placement, for use with Platforms, 78w or less) (High-Low Motion Sensor/Photocell; 15' - 30' Sensor Mounting Height) (High-Low Motion Sensor/Photocell; 8' - 15' Sensor Mounting Height) (Button Photo Cell) (Reinforcing Neck Ring) (Surge Protector, 10kA & 10kV) (Twist Lock photo cell, includes receptacle & photo cell) (5-pin Twist Lock receptacle) (7-pin Twist Lock receptacle) 	*See Page 4 PA5151 PA5171 PA5621 PA5621 PA6211 PA7911 PA8031 PA8521 PA8571 Column *See Page 4 CM Column	for Style/ PA8711 PA8831 PA8831 PA8831 Mount for Style/ Mount	Size Size	*See Page 4 for WM2141 WM2211 WM3351 WM4511 WM5161 WM5161 WM5601 WM7411 WM8011	r Style/S WM858 WM883	Marte Gade
21, 22, 23, 24, 25 31, 32, 33, 34, 35 41, 42, 43, 44, 45 2 LENS CL (Clear Stipple Polycarbonate) WH (White Stipple Polycarbonate) 3 LIGHT SOURCE & WATTAGES P029LD4D (29w Platform; 400ma Driver) P046LD4D (46w Platform; 400ma Driver) P078LD4D (78w Platform; 400ma Driver) P17LD4D (117w Platform; 400ma Driver)	PHSS90 PHSS120 *EMG-LED20 HLMSPC-06 HLMSPC-10 PC RNR SP TLPC TL5 TL7 *For Emerg Resources se	 (90° House Side/Uplight Shield, polished) (120° House Side/Uplight Shield, polished) (H20° House Side/Uplight Shield, polished) (4) (20w, High Voltage LED Emergency Driver, remote placement, for use with Platforms, 78w or less) (High-Low Motion Sensor/Photocell; 15° - 30' Sensor Mounting Height) (High-Low Motion Sensor/Photocell; 8' - 15' Sensor Mounting Height) (Button Photo Cell) (Reinforcing Neck Ring) (Surge Protector, 10kA & 10kV) (Twist Lock photo cell, includes receptacle & photo cell) (5-pin Twist Lock receptacle) (7-pin Twist Lock receptacle) ency lumen output data, see ection at www.ANPlighting.com. 	*See Page 4 PA5151 PA5171 PA5621 PA5621 PA5651 PA6211 PA7911 PA8031 PA8521 PA8571 Column *See Page 4 CM Column 9 *Prem	n Mount for Style/ PA8711 PA8831 PA8831 Mount ium and Marri Standard Goode	Size Size FIN Grad Marie Grad Marie Grad	*See Page 4 for WM2141 WM2211 WM3351 WM4511 WM5161 WM5161 WM5601 WM7411 WM8011	narges Standard Greeke	11 11 11
21, 22, 23, 24, 25 31, 32, 33, 34, 35 41, 42, 43, 44, 45 2 LENS CL (Clear Stipple Polycarbonate) WH (White Stipple Polycarbonate) 3 LIGHT SOURCE & WATTAGES P029LD4D (29w Platform; 400ma Driver) P046LD4D (46w Platform; 400ma Driver) P078LD4D (78w Platform; 400ma Driver) P17LD4D (117w Platform; 400ma Driver) P17LS	PHSS90 PHSS120 *EMG-LED20 HLMSPC-06 HLMSPC-10 PC RNR SP TLPC TL5 TL5 TL7	(90° House Side/Uplight Shield, polished) (120° House Side/Uplight Shield, polished) HV (20w, High Voltage LED Emergency Driver, remote placement, for use with Platforms, 78w or less) (High-Low Motion Sensor/Photocell; 15' - 30' Sensor Mounting Height) (High-Low Motion Sensor/Photocell; 8' - 15' Sensor Mounting Height) (Button Photo Cell) (Reinforcing Neck Ring) (Surge Protector, 10kA & 10kV) (Twist Lock photo cell, includes receptacle & photo cell) (5-pin Twist Lock receptacle) (7-pin Twist Lock receptacle) ency lumen output data, see section at www.ANPlighting.com.	*See Page 4 PA5151 PA5171 PA5621 PA5621 PA5651 PA6211 PA7911 PA8031 PA8521 PA8571 Column *See Page 4 CM Column Sander Colors Aspen Green Cantaloupe Lillac	n Mount for Style/ PA8711 PA8831 PA8831	Size Size Fin Grade Grade Grade 10M 11M 11M 12M	*See Page 4 for WM2141 WM2211 WM3351 WM4511 WM5161 WM5161 WM5601 WM7411 WM8011 WM8011 WM8011 WM8011 WM8011 WM8011 WM8011 WM8011 WM8011	Aarges Standard Grade 51 52 53	11 11 Marie Gaser 51M 52M 533
21, 22, 23, 24, 25 31, 32, 33, 34, 35 41, 42, 43, 44, 45 2 LENS CL (Clear Stipple Polycarbonate) WH (White Stipple Polycarbonate) 3 LIGHT SOURCE & WATTAGES P029LD4D (29w Platform; 400ma Driver) P046LD4D (46w Platform; 400ma Driver) P078LD4D (78w Platform; 400ma Driver) P17LD4D (117w Platform; 400ma Driver) P17LD4D (117w Platform; 400ma Driver) T2 (Type II) T3 (Type III)	PHSS90 PHSS120 *EMG-LED20 HLMSPC-06 HLMSPC-10 PC RNR SP TLPC TL5 TL5 TL5 TL7 *For Emerg Resources se	(90° House Side/Uplight Shield, polished) (120° House Side/Uplight Shield, polished) HV (20w, High Voltage LED Emergency Driver, remote placement, for use with Platforms, 78w or less) (High-Low Motion Sensor/Photocell; 15' - 30' Sensor Mounting Height) (High-Low Motion Sensor/Photocell; 8' - 15' Sensor Mounting Height) (Button Photo Cell) (Button Photo Cell) (Reinforcing Neck Ring) (Surge Protector, 10kA & 10kV) (Twist Lock photo cell, includes receptacle & photo cell) (5-pin Twist Lock receptacle) (7-pin Twist Lock receptacle) ency lumen output data, see section at www.ANPlighting.com.	*See Page 4 PA5151 PA5171 PA5621 PA5621 PA6211 PA7911 PA8031 PA8521 PA8571 Column *See Page 4 CM Column Stardard Colors Aspen Green Cantaloupe	n Mount for Style/ PA8711 PA8831 PA8831	Size Size FIN Grade Grade 10M 11M	*See Page 4 for WM2141 WM2211 WM3351 WM4511 WM5161 WM5161 WM5601 WM7411 WM8011 WM8011 WM8011 WM8011 WM8011 WM8011 WM8011 WM8011 WM8011 WM8011	Narges Standard Grade 51 52	Marine Gaser 51M 52M
21, 22, 23, 24, 25 31, 32, 33, 34, 35 41, 42, 43, 44, 45 2 LENS CL (Clear Stipple Polycarbonate) WH (White Stipple Polycarbonate) 3 LIGHT SOURCE & WATTAGES P029LD4D (29w Platform; 400ma Driver) P046LD4D (46w Platform; 400ma Driver) P078LD4D (78w Platform; 400ma Driver) P117LD4D (117w Platform; 400ma Driver) 4 OPTICS T2 (Type II)	PHSS90 PHSS120 *EMG-LED20 HLMSPC-06 HLMSPC-10 PC RNR SP TLPC TL5 TL7 *For Emerg Resources set	(90° House Side/Uplight Shield, polished) (120° House Side/Uplight Shield, polished) HV (20w, High Voltage LED Emergency Driver, remote placement, for use with Platforms, 78w or less) (High-Low Motion Sensor/Photocell; 15' - 30' Sensor Mounting Height) (High-Low Motion Sensor/Photocell; 8' - 15' Sensor Mounting Height) (Button Photo Cell) (Reinforcing Neck Ring) (Surge Protector, 10kA & 10kV) (Twist Lock photo cell, includes receptacle & photo cell) (5-pin Twist Lock receptacle) (7-pin Twist Lock receptacle) (7-pin Twist Lock receptacle) ency lumen output data, see section at www.ANPlighting.com.	*See Page 4 PA5151 PA5151 PA5411 PA5621 PA5651 PA6211 PA7911 PA8031 PA8521 PA8571 Column *See Page 4 CM Column Started Closs Aspen Green Cantaloupe Lilac Putty Raw Unfinished Black	for Style/ PA8711 PA8831 PA8831 ium and Mari for Style/ Mount Buedard 0 100 110 111 112 113 40 41	Size Size FIN FIN Grad Marie Grad 10M 11M 12M 13M NA 41M	*See Page 4 for WM2141 WM2211 WM3351 WM4511 WM5161 WM5161 WM5601 WM7411 WM801 WM8010 WM8010 WM8010 WM8010 WM8000 WM8000 WM8000 WM8000 W	x Style/S WM858 WM858 WM883 Standard St	1 1 1 1 1 1 1 1 1 1 1 1 1 1 1 1 1 1 1
21, 22, 23, 24, 25 31, 32, 33, 34, 35 41, 42, 43, 44, 45 2 LENS CL (Clear Stipple Polycarbonate) WH (White Stipple Polycarbonate) 3 LIGHT SOURCE & WATTAGES P029LD4D (29w Platform; 400ma Driver) P046LD4D (46w Platform; 400ma Driver) P078LD4D (78w Platform; 400ma Driver) P17LD4D (117w Platform; 400ma Driver) 4 OPTICS T2 (Type II) T3 (Type III) T5 (Type V)	PHSS90 PHSS120 *EMG-LED20 HLMSPC-06 HLMSPC-10 PC RNR SP TLPC TL5 TL7 *For Emerg Resources se 7	(90° House Side/Uplight Shield, polished) (120° House Side/Uplight Shield, polished) HV (20w, High Voltage LED Emergency Driver, remote placement, for use with Platforms, 78w or less) (High-Low Motion Sensor/Photocell; 15' - 30' Sensor Mounting Height) (High-Low Motion Sensor/Photocell; 8' - 15' Sensor Mounting Height) (Button Photo Cell) (Button Photo Cell) (Reinforcing Neck Ring) (Surge Protector, 10kA & 10kV) (Twist Lock photo cell, includes receptacle & photo cell) (5-pin Twist Lock receptacle) (7-pin Twist Lock receptacle) ency lumen output data, see section at www.ANPlighting.com.	*See Page 4 PA5151 PA5171 PA5411 PA5621 PA5621 PA6211 PA8031 PA8521 PA8571 Column *See Page 4 CM Column Standard Colors Aspen Green Cantaloupe Lilac Putty Raw Unfinished Black Forest Green	for Style/ PA8711 PA8831 PA8831 PA8831 III PA8831 III PA8831 III PA8831 III III III III III III III III III I	Size Size FIN FIN Grad Marke Grade 11M 12M 13M NA 41M 42M	*See Page 4 for WM2141 WM2211 WM3351 WM4511 WM5131 WM5161 WM5601 WM7411 WM5601 WM7411 WM8011 WM8	Arges Standard Gradu 51 52 53 56 61 70 71	H H H H H H H H H H H H H H H H H H H
21, 22, 23, 24, 25 31, 32, 33, 34, 35 41, 42, 43, 44, 45 2 LENS CL (Clear Stipple Polycarbonate) WH (White Stipple Polycarbonate) 3 LIGHT SOURCE & WATTAGES P029LD4D (29w Platform; 400ma Driver) P046LD4D (46w Platform; 400ma Driver) P078LD4D (78w Platform; 400ma Driver) P117LD4D (117w Platform; 400ma Driver) P117LD4D (117w Platform; 400ma Driver) T2 (Type II) T3 (Type III)	PHSS90 PHSS120 *EMG-LED20 HLMSPC-06 HLMSPC-10 PC RNR SP TLPC TL5 TL7 *For Emerg Resources set	(90° House Side/Uplight Shield, polished) (120° House Side/Uplight Shield, polished) HV (20w, High Voltage LED Emergency Driver, remote placement, for use with Platforms, 78w or less) (High-Low Motion Sensor/Photocell; 15' - 30' Sensor Mounting Height) (High-Low Motion Sensor/Photocell; 8' - 15' Sensor Mounting Height) (Button Photo Cell) (Reinforcing Neck Ring) (Surge Protector, 10kA & 10kV) (Twist Lock photo cell, includes receptacle & photo cell) (5-pin Twist Lock receptacle) (7-pin Twist Lock receptacle) (7-pin Twist Lock receptacle) ency lumen output data, see section at www.ANPlighting.com.	*See Page 4 PA5151 PA5151 PA5411 PA5621 PA5651 PA6211 PA7911 PA8031 PA8521 PA8571 Column *See Page 4 CM Column Started Closs Aspen Green Cantaloupe Lilac Putty Raw Unfinished Black	for Style/ PA8711 PA8831 PA8831 ium and Mari for Style/ Mount Buedard 0 100 110 111 112 113 40 41	Size Size FIN FIN Grad Marie Grad 10M 11M 12M 13M NA 41M	*See Page 4 for WM2141 WM2211 WM3351 WM4511 WM5161 WM5161 WM5601 WM7411 WM801 WM8010 WM8010 WM8010 WM8010 WM8000 WM8000 WM8000 WM8000 W	x Style/S WM858 WM858 WM883 Standard St	1 1 1 1 1 1 1 1 1 1 1 1 1 1 1 1 1 1 1
21, 22, 23, 24, 25 31, 32, 33, 34, 35 41, 42, 43, 44, 45 2 LENS CL (Clear Stipple Polycarbonate) WH (White Stipple Polycarbonate) 3 LIGHT SOURCE & WATTAGES P029LD4D (29w Platform; 400ma Driver) P046LD4D (46w Platform; 400ma Driver) P078LD4D (78w Platform; 400ma Driver) P117LD4D (117w Platform; 400ma Driver) 4 OPTICS T2 (Type II) T3 (Type III) T5 (Type V)	PHSS90 PHSS120 *EMG-LED20 HLMSPC-06 HLMSPC-10 PC RNR SP TLPC TL5 TL7 *For Emerg Resources se 7	(90° House Side/Uplight Shield, polished) (120° House Side/Uplight Shield, polished) HV (20w, High Voltage LED Emergency Driver, remote placement, for use with Platforms, 78w or less) (High-Low Motion Sensor/Photocell; 15' - 30' Sensor Mounting Height) (High-Low Motion Sensor/Photocell; 8' - 15' Sensor Mounting Height) (Button Photo Cell) (Reinforcing Neck Ring) (Surge Protector, 10kA & 10kV) (Twist Lock photo cell, includes receptacle & photo cell) (5-pin Twist Lock receptacle) (7-pin Twist Lock receptacle) (7-pin Twist Lock receptacle) ency lumen output data, see section at www.ANPlighting.com.	*See Page 4 PA5151 PA5151 PA5171 PA5621 PA5621 PA6211 PA8031 PA8031 PA8521 PA8571 Column *See Page 4 CM Column Started Cars Aspen Green Cantaloupe Lilia Putty Raw Unfinished Black Forest Green Bright Red	for Style/ PA8711 PA8831 PA8831 PA8831 ium and Mari for Style/ Mount for Style/ Mount 11 10 11 11 11 11 11 11 11 11 11 11 40 41 41 42 43	Size Size FIN Gade I I I I I I I I I I I I I I I I I I I	*See Page 4 for WM2141 WM2211 WM3351 WM4511 WM5161 WM5161 WM5601 WM7411 WM5601 WM7411 WM801 WM801 WM801 WM80 WM801 WM80 WM80 WM80 WM80 WM80 WM80 WM80 WM80	Arges 84904 8390 84904 8490 84904 8490 8490 8490 8490	H H H H H H H H H H H H H H H H H H H
21, 22, 23, 24, 25 31, 32, 33, 34, 35 41, 42, 43, 44, 45 2 LENS CL (Clear Stipple Polycarbonate) WH (White Stipple Polycarbonate) 3 LIGHT SOURCE & WATTAGES P029LD4D (29w Platform; 400ma Driver) P046LD4D (46w Platform; 400ma Driver) P078LD4D (78w Platform; 400ma Driver) P17LD4D (117w Platform; 400ma Driver) 4 OPTICS T2 (Type II) T3 (Type III) T5 (Type V)	PHSS90 PHSS120 *EMG-LED20 HLMSPC-06 HLMSPC-10 PC RNR SP TLPC TL5 TL7 *For Emerg Resources se 7	(90° House Side/Uplight Shield, polished) (120° House Side/Uplight Shield, polished) HV (20w, High Voltage LED Emergency Driver, remote placement, for use with Platforms, 78w or less) (High-Low Motion Sensor/Photocell; 15' - 30' Sensor Mounting Height) (High-Low Motion Sensor/Photocell; 8' - 15' Sensor Mounting Height) (Button Photo Cell) (Reinforcing Neck Ring) (Surge Protector, 10kA & 10kV) (Twist Lock photo cell, includes receptacle & photo cell) (5-pin Twist Lock receptacle) (7-pin Twist Lock receptacle) (7-pin Twist Lock receptacle) ency lumen output data, see section at www.ANPlighting.com.	*See Page 4 PA5151 PA5171 PA5411 PA5621 PA5621 PA6211 PA8031 PA8521 PA8521 PA8571 Column *See Page 4 CM Column Standard Clars Aspen Green Cantaloupe Lilac Putty Raw Unfinished Black Forest Green Bright Red White	for Style/ PA8711 PA8831 PA8831 PA8831 IIII PA8831 IIII PA8831 IIII PA8831 IIII IIII IIII IIII IIII IIII IIII	Size Size FIN FIN Grad Marie Grad Marie Grad 41M 42M 43M 44M	*See Page 4 for WM2141 WM2211 WM3351 WM4511 WM5161 WM5161 WM5601 WM7411 WM801 WM80	Arges WM883 WM883 WM883 Saddad Grab 52 53 56 61 70 71 72 73	н н н н н н н н н н н н н н н н н н н
21, 22, 23, 24, 25 31, 32, 33, 34, 35 41, 42, 43, 44, 45 2 LENS CL (Clear Stipple Polycarbonate) WH (White Stipple Polycarbonate) 3 LIGHT SOURCE & WATTAGES P029LD4D (29w Platform; 400ma Driver) P046LD4D (46w Platform; 400ma Driver) P078LD4D (78w Platform; 400ma Driver) P17LD4D (117w Platform; 400ma Driver) 4 OPTICS T2 (Type II) T3 (Type III) T5 (Type V)	PHSS90 PHSS120 *EMG-LED20 HLMSPC-06 HLMSPC-10 PC RNR SP TLPC TL5 TL7 *For Emerg Resources se 7	(90° House Side/Uplight Shield, polished) (120° House Side/Uplight Shield, polished) HV (20w, High Voltage LED Emergency Driver, remote placement, for use with Platforms, 78w or less) (High-Low Motion Sensor/Photocell; 15' - 30' Sensor Mounting Height) (High-Low Motion Sensor/Photocell; 8' - 15' Sensor Mounting Height) (Button Photo Cell) (Reinforcing Neck Ring) (Surge Protector, 10kA & 10kV) (Twist Lock photo cell, includes receptacle & photo cell) (5-pin Twist Lock receptacle) (7-pin Twist Lock receptacle) (7-pin Twist Lock receptacle) ency lumen output data, see section at www.ANPlighting.com.	*See Page 4 PA5151 PA5171 PA5411 PA5621 PA5651 PA6211 PA7911 PA8031 PA8521 PA8571 Column *See Page 4 CM Column 9 Pastere Clow Cantaloupe Lilac Putty Raw Unfinished Biack Forest Green Bright Red White Bright Blue	Image: mail of the state of the st	Size Size Fin Grader 10M 11M 12M 12M 12M 12M 12M 12M 12M 12M 14M 14M 14M 14M 14M 14M 14M 14M	*See Page 4 for WM2141 WM2211 WM3351 WM4511 WM5161 WM5161 WM5601 WM7411 WM801 WM801	xarges WM883 WM883 WM883 Sadded Grade 51 52 53 66 61 70 71 72 73 76	H H H H H H H H H H H H H H H H H H H

Project:

Fixture Type: _____ Quantity: _____

Customer:

PLATFORM LISTINGS

- · Fully compliant with the RoHS Directive
- Certifications: ETL
- · Rated IP65 with an optional IP66 rating

LED PERFORMANCE

PLATFORM									
LED Wattage	ССТ	Typical Luminous Flux	System Wattage	Typical Efficacy					
29W	2700K	2670	30w	89					
	3000K	2670	30w	89					
	3500K	3209	30w	107					
	4000K	3465	30w	116					
46W	2700K	4004	46w	87					
	3000K	4004	46w	87					
	3500K	4814	46w	105					
	4000K	5197	46w	115					
78W	2700K	7041	80w	88					
	3000K	7041	80w	88					
	3500K	8464	80w	106					
	4000K	9138	80w	114					
117W	2700K	10561	120w	88					
	3000K	10561	120w	88					
	3500K	12696	120w	106					
	4000K	13707	120w	114					

PLATFORM SPECIFICATION:

- · Efficacy ranges from 87-116 lumens per watt
- Customized lens precisely directs the light
- Operating temperature of -30C to 55C
- Life: L70 is 60,000 hours
- PLATFORM CCT: 2700K, 3000K, 3500K, and 4000K
- CRI: >70
- . Parallel circuitry ensures consistent light output in the event of single LED failure

PLATFORM DRIVER SPECIFICATION:

- Operates at 400mA
- Dimmable down to 10%
- · Built in surge protection
- Constant current output 50/60HZ
- Driver Efficiency > 90% power factor above 99%
- 120 277 volts
- 0-10V dimming protocol is standard

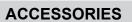
WARRANTY

See www.ANPlighting.com for complete fixture warranty.

• 7 year limited warranty* on Platform LED engines

• 5 year limited warranty* on Platform Drivers

*Limited Warranty: A typical year is defined as 4380 hours of operation. Failure defined as more than 10% of the total platform LED's not operating





HSS90 & HSS120





TL5 & TL7





EMG-LED 20HV



HLMSPC-06 & HLMSPC-10

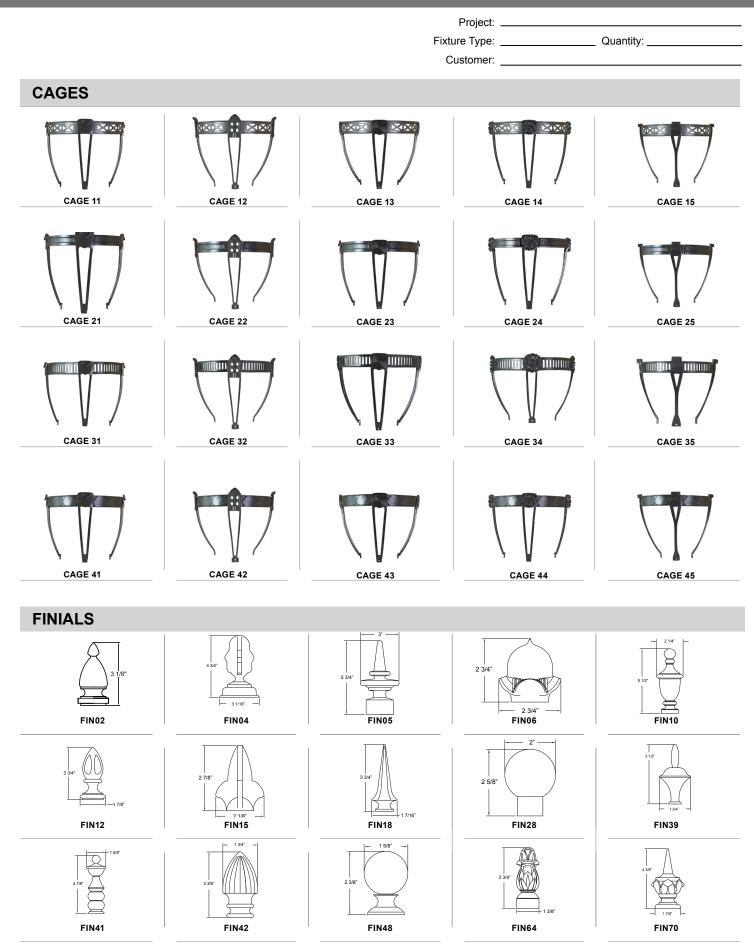


РС





RNR

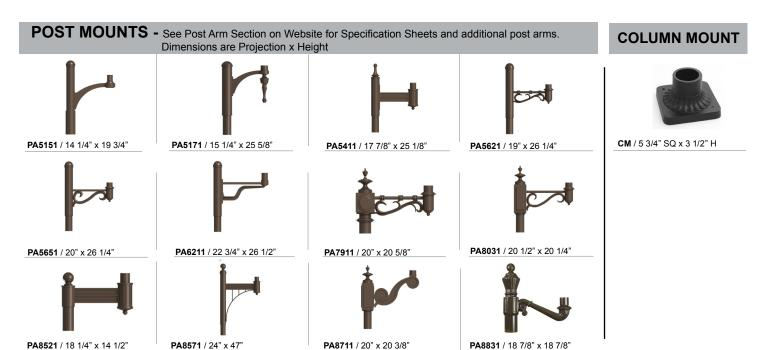


© 2021 ANP Lighting. All rights reserved. These specifications are intended for general purposes only. ANP reserves the right to change material or design, without prior notice, in a continuing effort to upgrade its products.

FIN70 1-800-548-3227 ANPlighting.com

Project: _____ Fixture Type: _____ Quantity: _____

Customer: _____



PA8521 / 18 1/4" x 14 1/2"

Dimensions are Projection x Height.

WM2141 /18" x 12 3/16"



WM5311 / 10 7/8" x 9 3/4"



WM5601 / 17 7/8" x 14"





WALL MOUNTS - See Wall Mount Section on Website for Specification Sheets and additional wall mount arms.



WM7411 / 14" x 15 3/4"

WM4511 / 17" x 8"



WM8011 / 18 1/4" x 16 3/8"



WM8581 / 17 1/8" x 17 1/2"



WM5161 / 15 3/4" x 17 3/4"



WM8831 / 17 1/4" x 16 3/8"