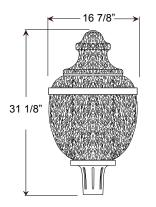
# Specifications LF1335

Project:	
Fixture Type:	Quantity:
Customer:	





### Specifications

Fitter is durable 356 cast aluminum.
All hardware provided shall be stainless steel or zinc plated steel.

### Acorn Globe:

Acorn Globes available in clear stipple or white stipple.

**Fixture Mounting:**Post Mount: Post Cap with set screws.
Fits 3" and 4" poles.

Universal voltage 120-277 is standard. 0-10V dimming is standard for LED platforms.

See page 2 table for LED engine and driver specs, voltage and dimming protocols.







### Electrical:

Approximately 12" of pull wire extends from luminaire. Additional pull wire provided for post mount arms and wall mounts.

### Finish:

A polyester powder coat high quality finish is electro-statically applied and baked at 430° for exceptional durability and color retention. Products undergo an intensive five-step cleansing and pretreatment process for maximum paint adhesion.

Marine grade finish provides superior salt, humidity and UV protection. This coating withstands up to 3000 hours of continuous salt spray, comes with a 5-year warranty and is available in either a textured or gloss surface.

**Modifications:** Consult factory for custom or modified designs.

LF1335 **LED** 

Weight: 15.5 lbs EPA:

1.79

Catalog Logic									
LF1335	12	CL	P078LD4D	T5 ,	40K	-, PC ,-,F	FIN02, -	WM2141	72
		$\top$							- T
Luminaire	Cage	Lens	Light Source	Optic	CCT	Accessories	Finial	Mounting	Finish
Series			& Wattage						



1	OPTIONAL CAGES
	See Page 3 for Style/Design
11,	, 12, 13, 14, 15
21	, 22, 23, 24, 25
31	, 32, 33, 34, 35
41	, 42, 43, 44, 45

2	LENS
CL	(Clear Stipple Polycarbonate)
WH	(White Stipple Polycarbonate)

3 LI	GHT SOURCE & WATTAGES
P029LD4D	(29w Platform; 400ma Driver)
P046LD4D	(46w Platform; 400ma Driver)
P078LD4D	(78w Platform; 400ma Driver)
P117LD4D	(117w Platform, 400ma Driver)

4	OPTICS	
	T2 (Type II)	
	T3 (Type III)	
	T5 (Type V)	

5	COLOR TEMPERATURE (CCT)
	<b>27K</b> (2700K)
	<b>30K</b> (3000K)
	<b>35K</b> (3500K)
	<b>40K</b> (4000K)

6	ACCESSORIES
HSS90	(90° House Side Shield, polished)
HSS120	(120° House Side Shield, polished)
PHSS90	(90° House Side/Uplight Shield, polished)
PHSS120	(120° House Side/Uplight Shield, polished)
*EMG-LED20I	HV (20w, High Voltage LED Emergency Driver, remote placement, for use with Platforms, 78w or less)
HLMSPC-06	(High-Low Motion Sensor/Photocell; 15' - 30' Sensor Mounting Height)
HLMSPC-10	(High-Low Motion Sensor/Photocell; 8' - 15' Sensor Mounting Height)
PC	(Button Photo Cell)
RNR	(Reinforcing Neck Ring)
SP	(Surge Protector, 10kA & 10kV)
TLPC	(Twist Lock photo cell, includes receptacle & photo cell)
TL5	(5-pin Twist Lock receptacle)
TL7	(7-pin Twist Lock receptacle)
*For Emerge Resources se	ency lumen output data, see oction at www.ANPlighting.com.

7	OPTIONAL FINIALS
	See Page 3 for Style/Size
FIN02	, FIN04, FIN05, FIN06, FIN10, FIN12, FIN15,
FIN18	, FIN28, FIN39, FIN41, FIN42, FIN48, FIN64,
FIN70	

Post Mount Arms *See Page 4 for Style/Size  PA5151 PA8711 WM2141 WM8581  PA5171 PA8831 WM2211 WM8831  PA5411 WM3351  PA5621 WM4511  PA5651 WM5131  PA6211 WM5161  PA7911 WM5311  PA8031 WM5601  PA8521 WM7411	8		MOUNTIN	G SOUR	E
PA5171 PA8831 WM2211 WM8831 PA5411 WM3351 PA5621 WM4511 PA5651 WM5131 PA6211 WM5161 PA7911 WM5311 PA8031 WM5601					
PA5411 WM3351 PA5621 WM4511 PA5651 WM5131 PA6211 WM5161 PA7911 WM5311 PA8031 WM5601	PA51	51	PA8711	WM2141	WM8581
PA5621 WM4511 PA5651 WM5131 PA6211 WM5161 PA7911 WM5311 PA8031 WM5601	PA51	71	PA8831	WM2211	WM8831
PA5651 WM5131 PA6211 WM5161 PA7911 WM5311 PA8031 WM5601	PA54	11		WM3351	
PA6211 WM5161 PA7911 WM5311 PA8031 WM5601	PA56	21		WM4511	
PA7911 WM5311 PA8031 WM5601	PA5651		WM5131		
PA8031 WM5601	PA6211		WM5161		
	PA7911		WM5311		
PA8521 WM7411	PA8031		WM5601		
	PA8521		WM7411		
PA8571 WM8011	PA857	71		WM8011	
Column Mount *See Page 4 for Style/Size					
CM Column Mount	СМ	Column I	Mount		

9 *Premi	um and Mari		IISHES e Finish have additional ch	narges	
Standard Colors	Standard Grade	Marine Grade*	Standard Colors	Standard Grade	Marine Grade
Aspen Green	10	10M	Architectural Bronze	51	51N
Cantaloupe	11	11M	Patina Verde	52	52N
Lilac	12	12M	Copper Clay	53	53N
Putty	13	13M	Silver	56	56N
Raw Unfinished	40	NA	Black Verde	61	61N
Black	41	41M	Painted Chrome	70	70N
Forest Green	42	42M	Painted Copper	71	71N
Bright Red	43	43M	Textured Black	72	72N
White	44	44M	Matte Black	73	73N
Bright Blue	45	45M	Textured Architectural Bronze	76	76N
Sunny Yellow	46	46M	Textured White	77	77N
Aqua Green	47	47M	Textured Silver	78	78N
Galvanized	49	NA	PREMIUM FINISH	Preminum Grade*	Marin Grade
Navy	50	50M	Carbon Graphite	96	96N
Consult	t Factory for	addition	al paint charges and availa	bility.	

Project:	
Fixture Type:	Quantity:
Customer:	

### LED PERFORMANCE

PLATFORM				
LED Wattage	ССТ	Typical Luminous Flux	System Wattage	Typical Efficacy
29W	2700K	2670	30w	89
	3000K	2670	30w	89
	3500K	3209	30w	107
	4000K	3465	30w	116
46W	2700K	4004	46w	87
	3000K	4004	46w	87
	3500K	4814	46w	105
	4000K	5197	46w	115
78W	2700K	7041	80w	88
	3000K	7041	80w	88
	3500K	8464	80w	106
	4000K	9138	80w	114
117W	2700K	10561	120w	88
	3000K	10561	120w	88
	3500K	12696	120w	106
	4000K	13707	120w	114

### **PLATFORM SPECIFICATION:**

- · Efficacy ranges from 87-116 lumens per watt
- Customized lens precisely directs the light
- Operating temperature of -30C to 55C
- · Life: L70 is 60,000 hours
- PLATFORM CCT: 2700K, 3000K, 3500K, and 4000K
- Parallel circuitry ensures consistent light output in the event of single LED failure

### **PLATFORM LISTINGS**

- · Fully compliant with the RoHS Directive
- · Certifications: ETL
- · Rated IP65 with an optional IP66 rating

## **PLATFORM DRIVER SPECIFICATION:**

- · Operates at 400mA
- · Dimmable down to 10%
- Built in surge protection
- Constant current output 50/60HZ
- Driver Efficiency > 90% power factor above 99%
- 120 277 volts
- 0-10V dimming protocol is standard

### WARRANTY

See www.ANPlighting.com for complete fixture warranty.

- 7 year limited warranty\* on Platform LED engines
- 5 year limited warranty\* on Platform Drivers

\*Limited Warranty: A typical year is defined as 4380 hours of operation. Failure defined as more than 10% of the total platform LED's not operating

### **ACCESSORIES**



HSS90 & HSS120

TLPC



PHSS90 & PHSS120



**EMG-LED 20HV** 



HLMSPC-06 & HLMSPC-10



РС



1-800-548-3227

RNR





**TL5 & TL7** 



Project: \_\_ Fixture Type: \_\_\_\_\_ Quantity: \_\_ Customer: \_\_\_

# **CAGES**



CAGE 11



CAGE 12



CAGE 13



CAGE 14



CAGE 15





CAGE 22



CAGE 23



CAGE 24



CAGE 25



CAGE 31



CAGE 32



CAGE 33



CAGE 34



CAGE 35



CAGE 41



CAGE 42



CAGE 43



CAGE 44



**FINIALS** 



FIN02



FIN04





FIN06

2 5/8"



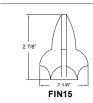


FIN39

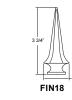


FIN12

FIN41



FIN42



FIN48







Project:	
Fixture Type:	Quantity:
Customer:	

