			Project:						
			Fixture Type:			Qua	antity:		
	31 1/8"		Specifications         Fitter:         Fitter is durable 356 cast aluminum.         All hardware provided shall be stainless steel or zinc plated steel.         Acorn Globes         Acorn Globes available in clear stipple or white stipple with decorative spun aluminum top.         Fixture Mounting:         Post Mount: Post Cap with set screws.			Image: Non-State State         Image: Non-State State         Image: Non-State State         Image: Non-State         Image: Non-State <th< th=""></th<>			
T		Fits 3" and 4" poles.  Fits 3" and 4" poles.  Drivers: Universal voltage 120-277 is stand dimming is standard for LED platfor See page 2 table for LED engine a specs, voltage and dimming proto		dard. 0-10V withstands up prms. spray, comes available in eit and driver cols. Modifications			finish provides superior salt, UV protection. This coating to 3000 hours of continuous salt with a 5-year warranty and is ther a textured or gloss surface. s:		
					Consult	factory	/ for custom or mo	dified de	signs.
LF1336	Weight: 15.8		atalog Logic LF1336 12 CL P078LD4D	T5 40K-	РС	- FI	N02 - WM2	141 -	72
LED	<b>EPA:</b> 1.79	L	uminaire Cage Lens Light Source	Optic CCT A	Accessori	es	Finial Mountir	ng F	inish
Catalog Number		_	Series & Wattage	_			_		
Catalog Number	1 2	2	3 4 5 6	- 7	-		8 -	9	
1 OPTIONAL CAGES		6	ACCESSORIES	8	MOUI	ΝΤΙΝ	G SOURCE		
See Page 3 for Style/Des	ign	HSS90	(90° House Side Shield, polished)	Post Mou			Wall Mour	nt Arms	
11, 12, 13, 14, 15		HSS120	(120° House Side Shield, polished)	*See Page 4 f	or Style/	Size	*See Page 4 fo	r Style/	Size
11, 12, 13, 14, 13			(,						
11, 12, 13, 14, 15       21, 22, 23, 24, 25		PHSS90	(90° House Side/Uplight Shield, polished)	PA5151	PA8711		WM2141	WM858	
		PHSS90 PHSS120		PA5171	PA8711 PA8831		WM2211	WM858 WM883	
21, 22, 23, 24, 25		PHSS120	(90° House Side/Uplight Shield, polished) (120° House Side/Uplight Shield, polished) HV (20w, High Voltage LED Emergency	PA5171 PA5411			WM2211 WM3351		
21, 22, 23, 24, 25 31, 32, 33, 34, 35 41, 42, 43, 44, 45		PHSS120	(90° House Side/Uplight Shield, polished) (120° House Side/Uplight Shield, polished)	PA5171 PA5411 PA5621			WM2211 WM3351 WM4511		
21, 22, 23, 24, 25 31, 32, 33, 34, 35 41, 42, 43, 44, 45 2 LENS		PHSS120	<ul> <li>(90° House Side/Uplight Shield, polished)</li> <li>(120° House Side/Uplight Shield, polished)</li> <li>HV (20w, High Voltage LED Emergency Driver, remote placement, for use with Platforms, 78w or less)</li> </ul>	PA5171 PA5411 PA5621 PA5651			WM2211 WM3351 WM4511 WM5131		
21, 22, 23, 24, 25 31, 32, 33, 34, 35 41, 42, 43, 44, 45 2 LENS CL (Clear Stipple Polycarbonate)		PHSS120 *EMG-LED20	<ul> <li>(90° House Side/Uplight Shield, polished)</li> <li>(120° House Side/Uplight Shield, polished)</li> <li>HV (20w, High Voltage LED Emergency Driver, remote placement, for use with Platforms, 78w or less)</li> <li>(High-Low Motion Sensor/Photocell; 15' - 30' Sensor Mounting Height)</li> <li>(High-Low Motion Sensor/Photocell:</li> </ul>	PA5171 PA5411 PA5621			WM2211 WM3351 WM4511		
21, 22, 23, 24, 25 31, 32, 33, 34, 35 41, 42, 43, 44, 45 2 LENS		PHSS120 *EMG-LED20H HLMSPC-06 HLMSPC-10	<ul> <li>(90° House Side/Uplight Shield, polished)</li> <li>(120° House Side/Uplight Shield, polished)</li> <li>HV (20w, High Voltage LED Emergency Driver, remote placement, for use with Platforms, 78w or less)</li> <li>(High-Low Motion Sensor/Photocell; 15' - 30' Sensor Mounting Height)</li> <li>(High-Low Motion Sensor/Photocell; 8' - 15' Sensor Mounting Height)</li> </ul>	PA5171 PA5411 PA5621 PA5651 PA6211			WM2211 WM3351 WM4511 WM5131 WM5161		
21, 22, 23, 24, 25 31, 32, 33, 34, 35 41, 42, 43, 44, 45 2 LENS CL (Clear Stipple Polycarbonate) WH (White Stipple Polycarbonate)		PHSS120 *EMG-LED20H HLMSPC-06 HLMSPC-10 PC	<ul> <li>(90° House Side/Uplight Shield, polished)</li> <li>(120° House Side/Uplight Shield, polished)</li> <li>HV (20w, High Voltage LED Emergency Driver, remote placement, for use with Platforms, 78w or less)</li> <li>(High-Low Motion Sensor/Photocell; 15° - 30' Sensor Mounting Height)</li> <li>(High-Low Motion Sensor/Photocell; 8' - 15' Sensor Mounting Height)</li> <li>(Button Photo Cell)</li> </ul>	PA5171 PA5411 PA5621 PA5651 PA6211 PA7911			WM2211 WM3351 WM4511 WM5131 WM5161 WM5311		
21, 22, 23, 24, 25 31, 32, 33, 34, 35 41, 42, 43, 44, 45 2 LENS CL (Clear Stipple Polycarbonate) WH (White Stipple Polycarbonate) 3 LIGHT SOURCE & WATT		PHSS120 *EMG-LED201 HLMSPC-06 HLMSPC-10 PC RNR	<ul> <li>(90° House Side/Uplight Shield, polished)</li> <li>(120° House Side/Uplight Shield, polished)</li> <li>(H20° House Side/Uplight Shield, polished)</li> <li>(400 High Voltage LED Emergency Driver, remote placement, for use with Platforms, 78w or less)</li> <li>(High-Low Motion Sensor/Photocell; 15° - 30' Sensor Mounting Height)</li> <li>(High-Low Motion Sensor/Photocell; 8' - 15' Sensor Mounting Height)</li> <li>(Button Photo Cell)</li> <li>(Reinforcing Neck Ring)</li> </ul>	PA5171 PA5411 PA5621 PA5651 PA6211 PA7911 PA8031			WM2211 WM3351 WM4511 WM5131 WM5161 WM5311 WM5601		
21, 22, 23, 24, 25 31, 32, 33, 34, 35 41, 42, 43, 44, 45 2 LENS CL (Clear Stipple Polycarbonate) WH (White Stipple Polycarbonate) 3 LIGHT SOURCE & WATT P029LD4D (29w Platform; 400ma Driver)		PHSS120 *EMG-LED20H HLMSPC-06 HLMSPC-10 PC RNR SP	<ul> <li>(90° House Side/Uplight Shield, polished)</li> <li>(120° House Side/Uplight Shield, polished)</li> <li>(H20w, High Voltage LED Emergency Driver, remote placement, for use with Platforms, 78w or less)</li> <li>(High-Low Motion Sensor/Photocell; 15' - 30' Sensor Mounting Height)</li> <li>(High-Low Motion Sensor/Photocell; 8' - 15' Sensor Mounting Height)</li> <li>(Button Photo Cell)</li> <li>(Reinforcing Neck Ring)</li> <li>(Surge Protector, 10kA &amp; 10kV)</li> </ul>	PA5171 PA5411 PA5621 PA5651 PA6211 PA6211 PA8031 PA8521 PA8571 Column	PA8831		WM2211 WM3351 WM4511 WM5131 WM5161 WM5311 WM5601 WM7411		
21, 22, 23, 24, 25         31, 32, 33, 34, 35         41, 42, 43, 44, 45         2       LENS         CL (Clear Stipple Polycarbonate)         WH (White Stipple Polycarbonate)         3       LIGHT SOURCE & WATT         P029LD4D (29w Platform; 400ma Driver)         P046LD4D (46w Platform; 400ma Driver)		PHSS120 *EMG-LED20H HLMSPC-06 HLMSPC-10 PC RNR SP TLPC	<ul> <li>(90° House Side/Uplight Shield, polished)</li> <li>(120° House Side/Uplight Shield, polished)</li> <li>(H20w, High Voltage LED Emergency Driver, remote placement, for use with Platforms, 78w or less)</li> <li>(High-Low Motion Sensor/Photocell; 15° - 30' Sensor Mounting Height)</li> <li>(High-Low Motion Sensor/Photocell; 8' - 15' Sensor Mounting Height)</li> <li>(Button Photo Cell)</li> <li>(Reinforcing Neck Ring)</li> <li>(Surge Protector, 10kA &amp; 10kV)</li> <li>(Twist Lock photo cell, includes receptacle &amp; photo cell)</li> </ul>	PA5171 PA5411 PA5621 PA5651 PA6211 PA7911 PA8031 PA8521 PA8521 PA8571 Column *See Page 4 f	PA8831 Mount for Style/3		WM2211 WM3351 WM4511 WM5131 WM5161 WM5311 WM5601 WM7411		
21, 22, 23, 24, 25         31, 32, 33, 34, 35         41, 42, 43, 44, 45         2       LENS         CL (Clear Stipple Polycarbonate)         WH (White Stipple Polycarbonate)         3       LIGHT SOURCE & WATT         P029LD4D       (29w Platform; 400ma Driver)         P046LD4D       (46w Platform; 400ma Driver)         P078LD4D       (78w Platform; 400ma Driver)		PHSS120 *EMG-LED20H HLMSPC-06 HLMSPC-10 PC RNR SP TLPC TL5	(90° House Side/Uplight Shield, polished)         (120° House Side/Uplight Shield, polished)         HV (20w, High Voltage LED Emergency Driver, remote placement, for use with Platforms, 78w or less)         (High-Low Motion Sensor/Photocell; 15' - 30' Sensor Mounting Height)         (High-Low Motion Sensor/Photocell; 8' - 15' Sensor Mounting Height)         (Button Photo Cell)         (Reinforcing Neck Ring)         (Surge Protector, 10kA & 10kV)         (Twist Lock photo cell, includes receptacle & photo cell)         (5-pin Twist Lock receptacle)	PA5171 PA5411 PA5621 PA5651 PA6211 PA6211 PA8031 PA8521 PA8571 Column	PA8831 Mount for Style/3		WM2211 WM3351 WM4511 WM5131 WM5161 WM5311 WM5601 WM7411		
21, 22, 23, 24, 25         31, 32, 33, 34, 35         41, 42, 43, 44, 45         2       LENS         CL (Clear Stipple Polycarbonate)         WH (White Stipple Polycarbonate)         3       LIGHT SOURCE & WATT         P029LD4D (29w Platform; 400ma Driver)         P046LD4D (46w Platform; 400ma Driver)		PHSS120 *EMG-LED20H HLMSPC-06 HLMSPC-10 PC RNR SP TLPC TL5 TL5 TL7	<ul> <li>(90° House Side/Uplight Shield, polished)</li> <li>(120° House Side/Uplight Shield, polished)</li> <li>HV (20w, High Voltage LED Emergency Driver, remote placement, for use with Platforms, 78w or less)</li> <li>(High-Low Motion Sensor/Photocell; 15' - 30' Sensor Mounting Height)</li> <li>(High-Low Motion Sensor/Photocell; 8' - 15' Sensor Mounting Height)</li> <li>(Button Photo Cell)</li> <li>(Reinforcing Neck Ring)</li> <li>(Surge Protector, 10kA &amp; 10kV)</li> <li>(Twist Lock photo cell, includes receptacle &amp; photo cell)</li> <li>(5-pin Twist Lock receptacle)</li> <li>(7-pin Twist Lock receptacle)</li> </ul>	PA5171 PA5411 PA5621 PA5651 PA6211 PA7911 PA8031 PA8521 PA8571 Column *See Page 4 f CM Column	Mount for Style/3 Mount	Size	WM2211 WM3351 WM4511 WM5131 WM5161 WM5601 WM7411 WM8011	WM883	
21, 22, 23, 24, 25 31, 32, 33, 34, 35 41, 42, 43, 44, 45 2 LENS CL (Clear Stipple Polycarbonate) WH (White Stipple Polycarbonate) 3 LIGHT SOURCE & WATT P029LD4D (29w Platform; 400ma Driver) P078LD4D (46w Platform; 400ma Driver) P078LD4D (78w Platform; 400ma Driver) P117LD4D (117w Platform, 400ma Driver)		PHSS120 *EMG-LED20H HLMSPC-06 HLMSPC-10 PC RNR SP TLPC TL5 TL5 TL7	(90° House Side/Uplight Shield, polished)         (120° House Side/Uplight Shield, polished)         HV (20w, High Voltage LED Emergency Driver, remote placement, for use with Platforms, 78w or less)         (High-Low Motion Sensor/Photocell; 15' - 30' Sensor Mounting Height)         (High-Low Motion Sensor/Photocell; 8' - 15' Sensor Mounting Height)         (Button Photo Cell)         (Reinforcing Neck Ring)         (Surge Protector, 10kA & 10kV)         (Twist Lock photo cell, includes receptacle & photo cell)         (5-pin Twist Lock receptacle)	PA5171 PA5411 PA5621 PA5651 PA6211 PA7911 PA8031 PA8521 PA8571 Column *See Page 4 f CM Column	Mount or Style/3 Mount	FIN ne Graduar Marie	WM2211 WM3351 WM4511 WM5131 WM5161 WM5501 WM7411 WM8011	WM885	31 Marine
21, 22, 23, 24, 25         31, 32, 33, 34, 35         41, 42, 43, 44, 45         2       LENS         CL       (Clear Stipple Polycarbonate)         WH       (White Stipple Polycarbonate)         3       LIGHT SOURCE & WATT         P029LD4D       (29w Platform; 400ma Driver)         P046LD4D       (46w Platform; 400ma Driver)         P078LD4D       (78w Platform; 400ma Driver)		PHSS120 *EMG-LED20H HLMSPC-06 HLMSPC-10 PC RNR SP TLPC TL5 TL5 TL7	<ul> <li>(90° House Side/Uplight Shield, polished)</li> <li>(120° House Side/Uplight Shield, polished)</li> <li>HV (20w, High Voltage LED Emergency Driver, remote placement, for use with Platforms, 78w or less)</li> <li>(High-Low Motion Sensor/Photocell; 15' - 30' Sensor Mounting Height)</li> <li>(High-Low Motion Sensor/Photocell; 8' - 15' Sensor Mounting Height)</li> <li>(Button Photo Cell)</li> <li>(Reinforcing Neck Ring)</li> <li>(Surge Protector, 10kA &amp; 10kV)</li> <li>(Twist Lock photo cell, includes receptacle &amp; photo cell)</li> <li>(5-pin Twist Lock receptacle)</li> <li>(7-pin Twist Lock receptacle)</li> </ul>	PA5171 PA5411 PA5621 PA5651 PA6211 PA7911 PA8031 PA8521 PA8571 Column *See Page 4 f CM Column	Mount or Style/3 Mount	Size FIN ne Gradu	WM2211 WM3351 WM4511 WM5161 WM5311 WM5601 WM7411 WM8011	WM885:	31
21, 22, 23, 24, 25 31, 32, 33, 34, 35 41, 42, 43, 44, 45 2 LENS CL (Clear Stipple Polycarbonate) WH (White Stipple Polycarbonate) 3 LIGHT SOURCE & WATT P029LD4D (29w Platform; 400ma Driver) P078LD4D (46w Platform; 400ma Driver) P078LD4D (78w Platform; 400ma Driver) P117LD4D (117w Platform, 400ma Driver)		PHSS120 *EMG-LED20H HLMSPC-06 HLMSPC-10 PC RNR SP TLPC TL5 TL5 TL5 TL7 *For Emerger Resources se	<ul> <li>(90° House Side/Uplight Shield, polished)</li> <li>(120° House Side/Uplight Shield, polished)</li> <li>HV (20w, High Voltage LED Emergency Driver, remote placement, for use with Platforms, 78w or less)</li> <li>(High-Low Motion Sensor/Photocell; 15' - 30' Sensor Mounting Height)</li> <li>(High-Low Motion Sensor/Photocell; 8' - 15' Sensor Mounting Height)</li> <li>(Button Photo Cell)</li> <li>(Reinforcing Neck Ring)</li> <li>(Surge Protector, 10kA &amp; 10kV)</li> <li>(Twist Lock photo cell, includes receptacle &amp; photo cell)</li> <li>(5-pin Twist Lock receptacle)</li> <li>(7-pin Twist Lock receptacle)</li> </ul>	PA5171 PA5411 PA5621 PA5651 PA6211 PA7911 PA8031 PA8521 PA8571 Column *See Page 4 f CM Column Sandar Column	PA8831 Mount for Style/ Mount um and Mari Standard Grade 10 11	Size FIN Marie Grade 10M 11M	WM2211 WM3351 WM4511 WM5161 WM5161 WM5601 WM7411 WM8011 WM8011 WM8011 WM8011 WM8011 WM8011 WM8011	WM885 harges Standard Grade 51 52	Marine Gaser 51M 522M
21, 22, 23, 24, 25         31, 32, 33, 34, 35         41, 42, 43, 44, 45         2       LENS         CL (Clear Stipple Polycarbonate)         WH (White Stipple Polycarbonate)         3       LIGHT SOURCE & WATT         P029LD4D       (29w Platform; 400ma Driver)         P078LD4D       (46w Platform; 400ma Driver)         P117LD4D       (117w Platform, 400ma Driver)         4       OPTICS		PHSS120 *EMG-LED20H HLMSPC-06 HLMSPC-10 PC RNR SP TLPC TL5 TL5 TL7	(90° House Side/Uplight Shield, polished)         (120° House Side/Uplight Shield, polished)         HV (20w, High Voltage LED Emergency Driver, remote placement, for use with Platforms, 78w or less)         (High-Low Motion Sensor/Photocell; 15' - 30' Sensor Mounting Height)         (High-Low Motion Sensor/Photocell; 8' - 15' Sensor Mounting Height)         (Button Photo Cell)         (Reinforcing Neck Ring)         (Surge Protector, 10kA & 10kV)         (Twist Lock photo cell, includes receptacle & photo cell)         (5-pin Twist Lock receptacle)         (7-pin Twist Lock receptacle)         ency lumen output data, see excition at www.ANPlighting.com.	PA5171 PA5411 PA5621 PA5651 PA6211 PA7911 PA8031 PA8521 PA8571 Column *See Page 4 f CM Column Sandre Color Sandre Column	PA8831	Size FIN Marie Goster 10M 11M 11M	WM2211 WM3351 WM4511 WM5131 WM5161 WM5311 WM5601 WM7411 WM8011 WM8011 WM8011 WM8011 WM8011 WM8011 WM8011 WM8011 WM8011 WM8011	WM885 harges Standard Grade 51 52 53	81 Merre Gaser 51M 52M 53M
21, 22, 23, 24, 25         31, 32, 33, 34, 35         41, 42, 43, 44, 45         2       LENS         CL (Clear Stipple Polycarbonate)         WH (White Stipple Polycarbonate)         WH (White Stipple Polycarbonate)         3       LIGHT SOURCE & WATT         P029LD4D       (29w Platform; 400ma Driver)         P078LD4D       (46w Platform; 400ma Driver)         P078LD4D       (78w Platform; 400ma Driver)         P117LD4D       (117w Platform, 400ma Driver)         T2 (Type II)       T3 (Type III)		PHSS120 *EMG-LED20H HLMSPC-06 HLMSPC-10 PC RNR SP TLPC TL5 TL7 *For Emerge Resources se	(90° House Side/Uplight Shield, polished) (120° House Side/Uplight Shield, polished) HV (20w, High Voltage LED Emergency Driver, remote placement, for use with Platforms, 78w or less) (High-Low Motion Sensor/Photocell; 15′ - 30' Sensor Mounting Height) (High-Low Motion Sensor/Photocell; 8′ - 15' Sensor Mounting Height) (Button Photo Cell) (Reinforcing Neck Ring) (Surge Protector, 10kA & 10kV) (Twist Lock photo cell, includes receptacle & photo cell) (5-pin Twist Lock receptacle) (7-pin Twist Lock receptacle) ency lumen output data, see cition at www.ANPlighting.com.	PA5171 PA5411 PA5621 PA5651 PA6211 PA7911 PA8031 PA8521 PA8571 Column *See Page 4 f CM Column Sandar Column	PA8831 Mount for Style/ Mount um and Mari Standard Grade 10 11	Size FIN Marie Grade 10M 11M	WM2211 WM3351 WM4511 WM5161 WM5161 WM5601 WM7411 WM8011 WM8011 WM8011 WM8011 WM8011 WM8011 WM8011	WM885 harges Standard Grade 51 52	Marine Gaser 51M 522M
21, 22, 23, 24, 25         31, 32, 33, 34, 35         41, 42, 43, 44, 45         2       LENS         CL (Clear Stipple Polycarbonate)         WH (White Stipple Polycarbonate)         3       LIGHT SOURCE & WATT         P029LD4D (29w Platform; 400ma Driver)         P046LD4D (46w Platform; 400ma Driver)         P078LD4D (78w Platform; 400ma Driver)         P117LD4D (117w Platform, 400ma Driver)         P1         CL (Type II)		PHSS120 *EMG-LED20H HLMSPC-06 HLMSPC-10 PC RNR SP TLPC TL5 TL5 TL7 *For Emerge Resources set	(90° House Side/Uplight Shield, polished)         (120° House Side/Uplight Shield, polished)         HV (20w, High Voltage LED Emergency Driver, remote placement, for use with Platforms, 78w or less)         (High-Low Motion Sensor/Photocell; 15' - 30' Sensor Mounting Height)         (High-Low Motion Sensor/Photocell; 8' - 15' Sensor Mounting Height)         (Button Photo Cell)         (Reinforcing Neck Ring)         (Surge Protector, 10kA & 10kV)         (Twist Lock photo cell, includes receptacle & photo cell)         (5-pin Twist Lock receptacle)         (7-pin Twist Lock receptacle)         (7-pin Twist Lock receptacle)         OPTIONAL FINIALS         See Page 3 for Style/Size	PA5171         PA5411         PA5621         PA5651         PA6211         PA7911         PA8031         PA8521         PA8571         Column         *See Page 4 f         CM         Column         Sustard Color         Aspen Green         Cantaloupe         Lilac         Putty         Raw Unfinished         Black	PA8831 Mount for Style/ Mount um and Mari Standard Greek 10 11 11 12 13 40 41	Size FIN ne Gradu Mare Grade 10M 11M 12M 13M NA 41M	WM2211 WM3351 WM4511 WM5131 WM5161 WM5601 WM7411 WM801 WM80	WM885 harges Standard Grade 51 52 53 56 61 70	81 Marine Gaser 51M 52M 53M 56M 61M 61M 70M
21, 22, 23, 24, 25         31, 32, 33, 34, 35         41, 42, 43, 44, 45         2       LENS         CL (Clear Stipple Polycarbonate)         WH (White Stipple Polycarbonate)         3       LIGHT SOURCE & WATT         P029LD4D (29w Platform; 400ma Driver)         P078LD4D (46w Platform; 400ma Driver)         P078LD4D (177w Platform; 400ma Driver)         P1TLD4D (117w Platform, 400ma Driver)         T2 (Type II)         T3 (Type III)         T5 (Type V)	) , r)	PHSS120 *EMG-LED20H HLMSPC-06 HLMSPC-10 PC RNR SP TLPC TL5 TL5 TL7 *For Emerge Resources set	(90° House Side/Uplight Shield, polished) (120° House Side/Uplight Shield, polished) HV (20w, High Voltage LED Emergency Driver, remote placement, for use with Platforms, 78w or less) (High-Low Motion Sensor/Photocell; 15' - 30' Sensor Mounting Height) (High-Low Motion Sensor/Photocell; 8' - 15' Sensor Mounting Height) (Button Photo Cell) (Reinforcing Neck Ring) (Surge Protector, 10kA & 10kV) (Twist Lock photo cell, includes receptacle & photo cell) (5-pin Twist Lock receptacle) (7-pin Twist Lock receptacle) (7-pin Twist Lock receptacle) ency lumen output data, see section at www.ANPlighting.com.	PA5171         PA5411         PA5621         PA5651         PA6211         PA7911         PA8031         PA8521         PA8571         Column         *See Page 4 f         CM         Column         Sustarc Column         Sustarc Column         Aspen Green         Cantaloupe         Lilac         Putty         Raw Unfinished	PA8831 Mount for Style/3 Mount um and Mari Standard Greek 10 11 12 13 40	FIN ne Grade Mare Grade 10M 11M 12M 13M NA	WM2211 WM3351 WM4511 WM5161 WM5161 WM5601 WM7411 WM8011 WM	WM885 harges Standard Orade 51 52 53 56 61	81 Marine Gaaer 51M 52M 53M 56M 61M
21, 22, 23, 24, 25         31, 32, 33, 34, 35         41, 42, 43, 44, 45         2       LENS         CL (Clear Stipple Polycarbonate)         WH (White Stipple Polycarbonate)         WH (White Stipple Polycarbonate)         3       LIGHT SOURCE & WATT         P029LD4D       (29w Platform; 400ma Driver)         P078LD4D       (78w Platform; 400ma Driver)         P078LD4D       (78w Platform; 400ma Driver)         P117LD4D       (117w Platform, 400ma Driver)         P117LD4D       T2 (Type II)         T3 (Type III)       T3 (Type V)         T5       CLOR TEMPERATURE	) , r)	PHSS120 *EMG-LED20H HLMSPC-06 HLMSPC-10 PC RNR SP TLPC TL5 TL7 *For Emerge Resources se FIN02, FIN04 FIN18, FIN28,	(90° House Side/Uplight Shield, polished) (120° House Side/Uplight Shield, polished) HV (20w, High Voltage LED Emergency Driver, remote placement, for use with Platforms, 78w or less) (High-Low Motion Sensor/Photocell; 15' - 30' Sensor Mounting Height) (High-Low Motion Sensor/Photocell; 8' - 15' Sensor Mounting Height) (Button Photo Cell) (Reinforcing Neck Ring) (Surge Protector, 10kA & 10kV) (Twist Lock photo cell, includes receptacle & photo cell) (5-pin Twist Lock receptacle) (7-pin Twist Lock receptacle) (7-pin Twist Lock receptacle) ency lumen output data, see section at www.ANPlighting.com.	PA5171         PA5411         PA5621         PA5651         PA6211         PA7911         PA8031         PA8521         PA8571         Column         *See Page 4 f         CM         Column         *See Page 5 f         CM         Column         *See Page 6 f         Paser Green         Cartaloupe         Lilac         Paw Unfinished         Black         Forest Green	PA8831 Mount for Style/3 Mount Int Int Int Int Int Int Int Int Int I	Size FIN Mare Grade Grade 10M 11M 12M 13M NA 41M 42M	WM2211 WM3351 WM4511 WM5161 WM5161 WM5601 WM5601 WM7411 WM801 WM8011 WM801 WM8	WM885 harges Standard Grade 51 52 53 56 61 70 71	81 Marine Gaide 51M 52M 53M 53M 53M 53M 51M 70M 71M
21, 22, 23, 24, 25         31, 32, 33, 34, 35         41, 42, 43, 44, 45         2       LENS         CL (Clear Stipple Polycarbonate)         WH (White Stipple Polycarbonate)         WH (White Stipple Polycarbonate)         3       LIGHT SOURCE & WATT         P029LD4D       (29w Platform; 400ma Driver)         P046LD4D       (46w Platform; 400ma Driver)         P078LD4D       (78w Platform; 400ma Driver)         P17LD4D       (117w Platform, 400ma Driver)         P17LD4D       T2 (Type II)         T3 (Type III)       T3 (Type III)         T5       CUCIOR TEMPERATURE	) , r)	PHSS120 *EMG-LED20H HLMSPC-06 HLMSPC-10 PC RNR SP TLPC TL5 TL7 *For Emerge Resources se FIN02, FIN04 FIN18, FIN28,	(90° House Side/Uplight Shield, polished) (120° House Side/Uplight Shield, polished) HV (20w, High Voltage LED Emergency Driver, remote placement, for use with Platforms, 78w or less) (High-Low Motion Sensor/Photocell; 15' - 30' Sensor Mounting Height) (High-Low Motion Sensor/Photocell; 8' - 15' Sensor Mounting Height) (Button Photo Cell) (Reinforcing Neck Ring) (Surge Protector, 10kA & 10kV) (Twist Lock photo cell, includes receptacle & photo cell) (5-pin Twist Lock receptacle) (7-pin Twist Lock receptacle) (7-pin Twist Lock receptacle) ency lumen output data, see section at www.ANPlighting.com.	PA5171 PA5411 PA5621 PA5651 PA6211 PA8031 PA8031 PA8521 PA8571 Column *See Page 4 f CM Column State Coin State	PA8831 Mount for Style/3 Mount Int Int Int Int Int Int Int Int Int I	Size FIN Mare Gradu 10M 11M 12M 13M 13M 13M 13M 141M 42M 43M	WM2211 WM3351 WM4511 WM5161 WM5161 WM5601 WM5601 WM7411 WM801 WM801 WM	WM885 Standard Orada 51 52 53 55 51 0 2 53 55 51 0 2 53 55 61 70 71 71 72	81 Marrie Gaad 51M 52M 52M 53M 52M 53M 61M 70M 71M 71M
21, 22, 23, 24, 25         31, 32, 33, 34, 35         41, 42, 43, 44, 45         2       LENS         CL (Clear Stipple Polycarbonate)         WH (White Stipple Polycarbonate)         3       LIGHT SOURCE & WATT         P029LD4D (29w Platform; 400ma Driver)         P046LD4D (46w Platform; 400ma Driver)         P078LD4D (78w Platform; 400ma Driver)         P078LD4D (78w Platform; 400ma Driver)         P17LD4D (117w Platform, 400ma Driver)         P17LD4D (75w Platform; 400ma	) , r)	PHSS120 *EMG-LED20H HLMSPC-06 HLMSPC-10 PC RNR SP TLPC TL5 TL7 *For Emerge Resources se FIN02, FIN04 FIN18, FIN28,	(90° House Side/Uplight Shield, polished) (120° House Side/Uplight Shield, polished) HV (20w, High Voltage LED Emergency Driver, remote placement, for use with Platforms, 78w or less) (High-Low Motion Sensor/Photocell; 15' - 30' Sensor Mounting Height) (High-Low Motion Sensor/Photocell; 8' - 15' Sensor Mounting Height) (Button Photo Cell) (Reinforcing Neck Ring) (Surge Protector, 10kA & 10kV) (Twist Lock photo cell, includes receptacle & photo cell) (5-pin Twist Lock receptacle) (7-pin Twist Lock receptacle) (7-pin Twist Lock receptacle) ency lumen output data, see section at www.ANPlighting.com.	PA5171         PA5411         PA5621         PA5651         PA6211         PA7911         PA8031         PA8521         PA8521         PA8571         Column         *See Page 4 ff         CM         Column         Statact Column         *See Fage 4 ff         CM         Column         Statact Column         Raw Column         Raw Unfinished         Black         Forest Green         Bright Red         White	PA8831 Tor Style/s Mount mand Mari Greek 10 11 12 13 40 41 42 43 44	Size FIN ne Gradu Mure Grade Grade 10M 11M 12M 13M NA 41M 42M 43M 44M	WM2211 WM3351 WM4511 WM5161 WM5161 WM5311 WM5601 WM7411 WM801 WM8011 WM8	WM885	81 Marine Gaaee 51M 52M 53M 55M 61M 71M 71M 72M
21, 22, 23, 24, 25         31, 32, 33, 34, 35         41, 42, 43, 44, 45         2       LENS         CL (Clear Stipple Polycarbonate)         WH (White Stipple Polycarbonate)         3       LIGHT SOURCE & WATT         P029LD4D (29w Platform; 400ma Driver)         P046LD4D (46w Platform; 400ma Driver)         P078LD4D (78w Platform; 400ma Driver)         P117LD4D (117w Platform, 400ma Driver)         P117LD4D (117w Platform, 400ma Driver)         T2 (Type II)         T3 (Type III)         T5 (Type V)         5         COLOR TEMPERATURE         27K (2700K)	) , r)	PHSS120 *EMG-LED20H HLMSPC-06 HLMSPC-10 PC RNR SP TLPC TL5 TL7 *For Emerge Resources se FIN02, FIN04 FIN18, FIN28,	(90° House Side/Uplight Shield, polished) (120° House Side/Uplight Shield, polished) HV (20w, High Voltage LED Emergency Driver, remote placement, for use with Platforms, 78w or less) (High-Low Motion Sensor/Photocell; 15' - 30' Sensor Mounting Height) (High-Low Motion Sensor/Photocell; 8' - 15' Sensor Mounting Height) (Button Photo Cell) (Reinforcing Neck Ring) (Surge Protector, 10kA & 10kV) (Twist Lock photo cell, includes receptacle & photo cell) (5-pin Twist Lock receptacle) (7-pin Twist Lock receptacle) (7-pin Twist Lock receptacle) ency lumen output data, see section at www.ANPlighting.com.	PA5171         PA5411         PA5621         PA5651         PA6211         PA7911         PA8521         PA8521         PA8571         Column         *See Page 4 ft         CM         Column         *See Fage 4 ft         CM         Column         *See Fage 4 ft         CM         Column         SusterCoin         Aspen Green         Cantaloupe         Lilac         Putty         Raw Unfinished         Black         Forest Green         Bright Red         White         Bright Blue	PA8831 Tor Style/3 Mount mandwar Standard Grade 10 11 12 13 40 41 42 43 44 43	Size FIN Marke Grader 10M 11M 12M 13M 13M 13M 13M 13M 13M 13M 14M 44M 43M	WM2211 WM3351 WM4511 WM5161 WM5161 WM5311 WM5601 WM7411 WM801 WM8011 WM8011 WM8011 WM8011 WM8011 WM8011 WM8011 WM801	WM885 Standard Grade 51 52 53 56 61 70 71 72 73 76	B1

 50
 50M
 Carbon Graphite
 9

 Consult Factory for additional paint charges and availability.

Project: \_\_\_\_ Fixture Type: \_\_\_\_

Customer:

\_\_\_\_\_ Quantity: \_\_\_\_\_

### LED PERFORMANCE

PLATFORM								
LED Wattage	ССТ	Typical Luminous Flux	System Wattage	Typical Efficacy				
29W	2700K	2670	30w	89				
	3000K	2670	30w	89				
	3500K	3209	30w	107				
	4000K	3465	30w	116				
46W	2700K	4004	46w	87				
	3000K	4004	46w	87				
	3500K	4814	46w	105				
	4000K	5197	46w	115				
78W	2700K	7041	80w	88				
	3000K	7041	80w	88				
	3500K	8464	80w	106				
	4000K	9138	80w	114				
117W	2700K	10561	120w	88				
	3000K	10561	120w	88				
	3500K	12696	120w	106				
	4000K	13707	120w	114				

#### **PLATFORM SPECIFICATION:**

- · Efficacy ranges from 87-116 lumens per watt
- Customized lens precisely directs the light
- Operating temperature of -30C to 55C
- Life: L70 is 60,000 hours
- PLATFORM CCT: 2700K, 3000K, 3500K, and 4000K
- CRI: >70
- Parallel circuitry ensures consistent light output in the event of single LED failure

### PLATFORM DRIVER SPECIFICATION:

- Operates at 400mA
- Dimmable down to 10%
- Built in surge protection
- Constant current output 50/60HZ
- Driver Efficiency > 90% power factor above 99%
- 120 277 volts
- 0-10V dimming protocol is standard

#### **PLATFORM LISTINGS**

- · Fully compliant with the RoHS Directive
- Certifications: ETL
- Rated IP65 with an optional IP66 rating

## WARRANTY

See www.ANPlighting.com for complete fixture warranty. • 7 year limited warranty\* on Platform LED engines

• 5 year limited warranty\* on Platform Drivers

\*Limited Warranty: A typical year is defined as 4380 hours of operation. Failure defined as more than 10% of the total platform LED's not operating

## ACCESSORIES







TL5 & TL7

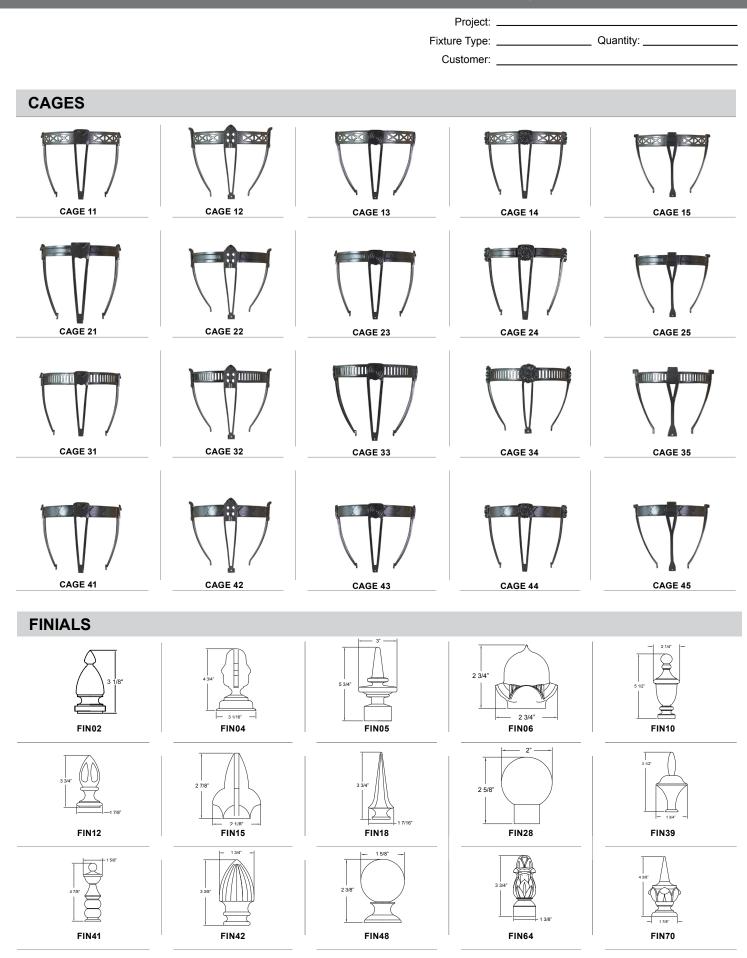




HLMSPC-06 & HLMSPC-10







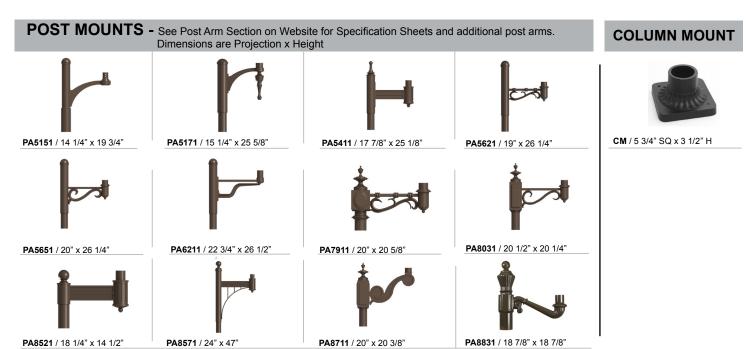
© 2021 ANP Lighting. All rights reserved. These specifications are intended for general purposes only. ANP reserves the right to change material or design, without prior notice, in a continuing effort to upgrade its products.

### 1-800-548-3227 ANPlighting.com

Project: \_\_\_\_

Customer:

Fixture Type: \_\_\_\_\_ Quantity: \_\_\_\_\_



PA8521 / 18 1/4" x 14 1/2"

WALL MOUNTS - See Wall Mount Section on Website for Specification Sheets and additional wall mount arms. Dimensions are Projection x Height.



WM5311 / 10 7/8" x 9 3/4"

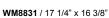


WM5601 / 17 7/8" x 14"

WM7411 / 14" x 15 3/4"



WM8011 / 18 1/4" x 16 3/8" WM8581 / 17 1/8" x 17 1/2"



05312021