					Proiect:						
					•				antity:		
					Customer:						
		6 1/4"───>		Spe	cifications			Made	in USA (U) 🕅	Illumin	ating
				All hardwa	arable 356 cast alumi are provided shall be anc plated steel.		lumina	ximate aire. A nount	ely 12" of pull wire e Additional pull wire p arms and wall mou	provided	from d for
	30 3/8"			refractive Fixture M	bes available in Type polycarbonate materi	al.	A poly electro for exo Produ cleans	ester o-stati ceptio cts un sing ar	powder coat high q cally applied and ba nal durability and ca idergo an intensive nd pretreatment pro aint adhesion.	aked at 4 olor rete five-ster	430° ention. p
				Fits 3" and Drivers: Universal	d 4" poles. voltage 120-277 is st	andard. 0-10V	Marine humid withsta	e grad ity and ands u	le finish provides su d UV protection. Th up to 3000 hours of	his coatii continu	ing ious
The				See page	s standard for LED pl 2 table for LED engir tage and dimming pro	e and driver	and is surfac	availa e.	omes with a 5-year able in either a text	warrant ured or g	ty gloss
					0 01		Modif Consu desigr	It fact	ns: ory for custom or m	nodified	
LF3362	0	0 lbs	alog Logic F3362, 12	CLT3	P078LD4D	T5 40K -	PC	- <sub>(</sub> F	IN02 - WM2	141 -	72
LED	<b>EPA</b> : 1	.76 Lumi		e Lens	Light Source & Wattage	Optic CCT A	Accessor	es	Finial Mountir	ıg F	inish
Catalog Number	1	2	3	4	5 6	7			8	9	
LF3362					-	-	_		-	-	
1 OPTIONAL CAGE	S	6	ACCES	SORIES		8	MOU	NTIN	IG SOURCE		
See Page 3 for Style/De	sign	HSS90	(90° House S	ide Shield,	polished)	Post Mou	Int Arms		Wall Moun	nt Arms	
11, 12, 13, 14, 15		HSS120	(120° House	Side Shield,	polished)	*See Page 4 f	or Style/	Size	*See Page 4 fo	r Style/	Size
21, 22, 23, 24, 25		PHSS90	(90° House	Side/Uplight	Shield, polished)	PA5151	PA8711		WM2141	WM858	
31, 32, 33, 34, 35		PHSS120	(120° House	Side/Upligh	t Shield, polished)	PA5171	PA8831		WM2211	WM883	31
41, 42, 43, 44, 45		*EMG-LED20	HV (20w, High	/oltage LED	Emergency	PA5411			WM3351		
			Platforms,	78w or less)	ent, for use with	PA5621			WM4511		
2 LENS		HLMSPC-06	(High-Low I	Action Sens	or/Photocell; ing Height)	PA5651			WM5131		
CLT3 (Type III Clear Refractive Polycarb	oonate)	HLMSPC-10			or/Photocell;	PA6211			WM5161		
CLT5 (Type V Clear Refractive Polycarb	onate)		8' - 15' Ser	sor Mountin	ig Height)	PA7911			WM5311		
		PC	(Button Phot	,		PA8031 PA8521			WM5601 WM7411		
3 LIGHT SOURCE & WAT	TAGES	RNR	(Reinforcing	Neck Ring)		PA0521 PA8571			WM8011		
P029LD4D (29w Platform; 400ma Drive	er)	SP	(Surge Prote	ctor, 10kA &	& 10kV)	Column	Mount		VVINCUTT		
P046LD4D (46w Platform; 400ma Drive	er)	TLPC	(Twist Lock p receptacle	hoto cell, in & photo cell)	cludes	*See Page 4 f		Size			
P078LD4D (78w Platform; 400ma Drive	er)	TL5	(5-pin Twist l	.ock recepta	acle)	CM Column	Mount				
P117LD4D (117w Platform, 400ma Driv	ver)	TL7	(7-pin Twist L	.ock recepta	icle)						
		*For Emerg	jency lumen ection at <u>www.</u>	output d	ata, see	9 *Premi	um and Mari		NISHES le Finish have additional c	harges	
4 OPTICS		Resources s	ection at <u>www.</u>	ANPlightin	<u>g.com</u> .	Standard Colors	Standard Grade	Marine Grade*	Standard Colors	Standard Grade	Marine Grade*
<b>T2</b> (Type II)						Aspen Green	10	10M	Architectural Bronze	51	51M
		7	<b>OPTION</b>		_S	Cantaloupe Lilac	11	11M 12M	Patina Verde Copper Clay	52 53	52M 53M
T3 (Type III)			See Page 3	for Style/S	Size	Putty	13	13M	Silver	56	56M
<b>T5</b> (Type V)		FIN02, FIN04	4, FIN05, FIN06	, FIN10, FIN	12, FIN15,	Raw Unfinished	40	NA	Black Verde	61	61M
		FIN18, FIN28	3, FIN39, FIN41,	FIN42, FIN	48, FIN64,	Black Forest Green	41	41M 42M	Painted Chrome Painted Copper	70	70M 71M
5 COLOR TEMPERATUR		FIN70				Bright Red	43	43M	Textured Black	72	72M
_						White	44	44M	Matte Black	73	73M
27K (2700K)						Bright Blue	45	45M	Textured Architectural Bronze	76	76M
<b>30K</b> (3000K)						Sunny Yellow	46	46M	Textured White	77	77M
35K (3500K)						Aqua Green	47	47M	Textured Silver	78 Preminum	78M
<b>40K</b> (4000K)						Galvanized	49	NA	PREMIUM FINISH	Grade*	Grade*
						Navy	50	50M	Carbon Graphite	96	96M

Consult Factory for additional paint charges and availability.

05312021

<b>T5</b> (Type V)	FIN02, FIN04, FIN05, FIN06, FIN10, FIN12, FIN				
	FIN18, FIN28, FIN39, FIN41, FIN42, FIN48, FIN				
5 COLOR TEMPERATURE (CCT)	FIN70				
27K (2700K)					
<b>30K</b> (3000K)					
<b>35K</b> (3500K)					
<b>40K</b> (4000K)					
	-				

Project: \_

Customer:

### Fixture Type: \_\_\_\_\_ Quantity: \_\_\_\_\_

### LED PERFORMANCE

PLATFORM				
LED Wattage	ССТ	Typical Luminous Flux	System Wattage	Typical Efficacy
29W	2700K	2670	30w	89
	3000K	2670	30w	89
	3500K	3209	30w	107
	4000K	3465	30w	116
46W	2700K	4004	46w	87
	3000K	4004	46w	87
	3500K	4814	46w	105
	4000K	5197	46w	115
78W	2700K	7041	80w	88
	3000K	7041	80w	88
	3500K	8464	80w	106
	4000K	9138	80w	114
117W	2700K	10561	120w	88
	3000K	10561	120w	88
	3500K	12696	120w	106
	4000K	13707	120w	114

#### **PLATFORM SPECIFICATION**

- Efficacy ranges from 87-116 lumens per watt
- Customized lens precisely directs the light
- Operating temperate of -30C to 55C
- . Life: L70 is 60,000 hours

٠

•

. • . • • . .

- PLATFORM CCT: 2700K, 3000K, 3500K and 4000K . . CRI: > 70
- Parallel circuitry ensures consistent light output in the event of single LED failure .

the event of single LED failure
DRIVER SPECIFICATION
Operates at 400mA
Dimmable down to 10%
Built in surge protection
Constant current output 50/60HZ
Driver Efficiency > 90% power factor above 99%
120 - 277 volts

0-10v dimming protocol is standard

#### PLATFORM LISTINGS

- Fully compliant with the RoHS Directive ٠
  - Certifications: ETL

•

Rated IP65 with an optional IP66 rating

#### WARRANTY

See www.ANPlighting.com for complete fixture warranty.

LED warranty information

7 year limited warranty\* on Platform LED engines •

. 5 year limited warranty\* on Platform Drivers

\*Limited Warranty: A typical year is defined as 4380 hours of operation. Failure defined as more than 10% of the total platform LED's not operating.

### ACCESSORIES



HSS90 & HSS120





TL5 & TL7



EMG-LED 20HV



HLMSPC-06 & HLMSPC-10



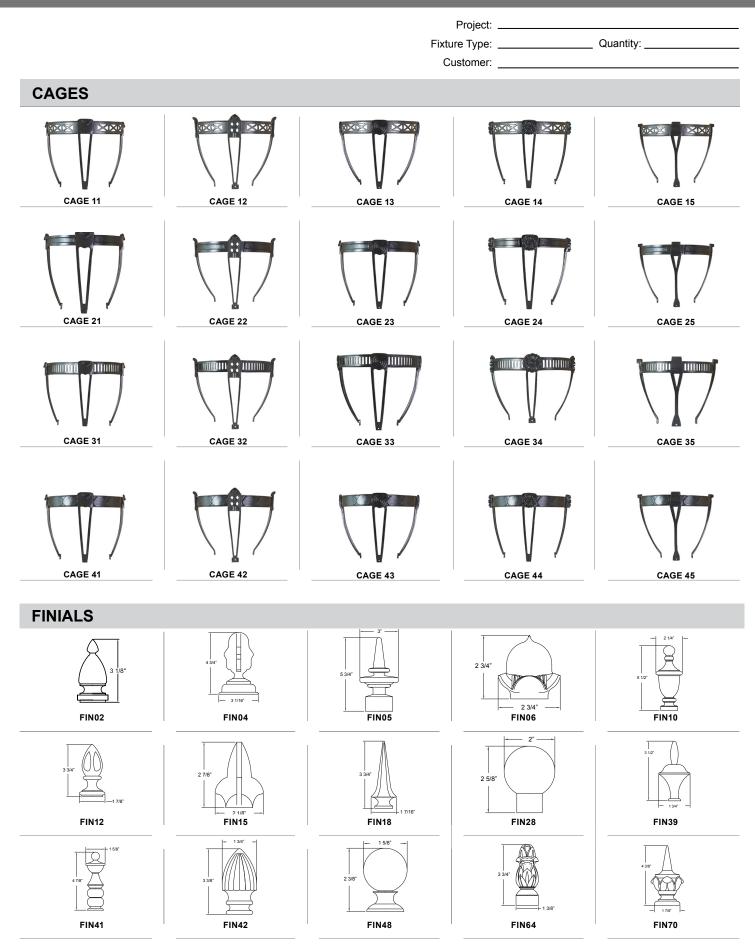
PC





RNR





© 2021 ANP Lighting. All rights reserved. These specifications are intended for general purposes only. ANP reserves the right to change material or design, without prior notice, in a continuing effort to upgrade its products.

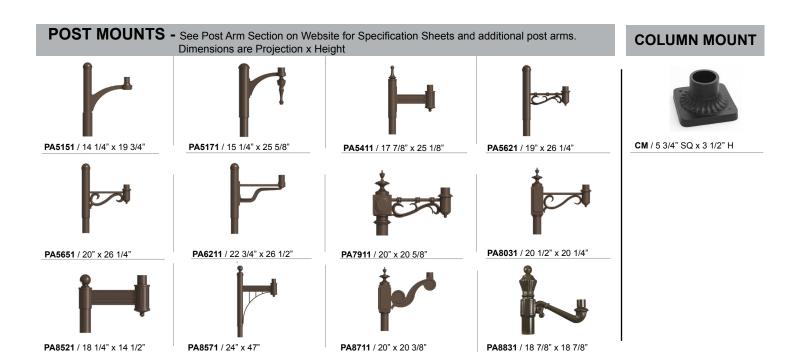
1-800-548-3227

ANPlighting.com


Project:

Customer:

Fixture Type: \_\_\_\_\_ Quantity: \_\_\_\_\_



WALL MOUNTS - See Wall Mount Section on Website for Specification Sheets and additional wall mount arms. Dimensions are Projection x Height.



WM2141 /18" x 12 3/16"



WM5311 / 10 7/8" x 9 3/4"



WM5601 / 17 7/8" x 14"





WM7411 / 14" x 15 3/4"

WM4511 / 17" x 8"

WM8011 / 18 1/4" x 16 3/8"





WM8581 / 17 1/8" x 17 1/2"



WM5161 / 15 3/4" x 17 3/4"



WM8831 / 17 1/4" x 16 3/8"

