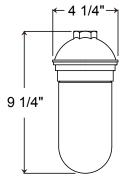


Specifications VTP100GL-CL-32WPL-RTC-BLC-GUP-VTS

VTP100GL

CFL



Material:
Constructed of complete cast aluminum. Ballasts:

Weight: 2 lbs

Project: _ Fixture Type: _ Quantity: Customer:







Specifications

All hardware provided shall be stainless steel. Screw hardware may not match paint.

Choice of clear, frosted or prismatic glass. Colored glass available for extra charge.

Fluorescent Ballast will be electronic.
Fluorescent sockets will be 4 pin to accept quad or triple tube lamps.

Electrical:

4-Pin Socket; Multi-tap 120v, 208v, 240v & 277v.

Finish:

A polyester powder coat high quality finish is A polyester power coat high quality linish is electro-statically applied and baked at 430° for exceptional durability and color retention. Products undergo an intensive five-step cleansing and pretreatment process for maximum paint adhesion.


Marine grade finish provides superior salt, humidity and UV protection. This coating withstands up to 3000 hours of continuous salt spray, comes with a 5-year warranty and is available in either a textured or gloss

Certifications: Cord mounts are UL Listed for dry locations. Arm, wall, post, pendant and stem mounts are UL Listed for wet locations.

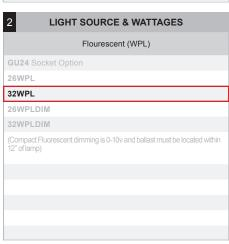
Modifications:

Consult factory for custom or modified designs.













4 MOUNTING SOURCES CONT.			
	Cord Mounts		
BLC	(6' black cord with 1" x 5 3/8" canopy)		
WHC	(6' white cord with 1" x 5 3/8" canopy)		
	Stem Mounts		
3/4" ("OD Rigid Stems with STC Flat Canopy)		
3ST6	3ST12 3ST18 3ST24 3ST36 3ST48		
3ST6	0 3ST72 3ST96		

5	GUARD	
NA	(No Guard)	
GUP	(Wire Guard)	
GUPC	(Cast Guard)	

6	SHADE ACCESSORIES
NA	(No Accessory)
VTS	(8" Angle Ring)

WARRANTY

See www.anplighting.com for complete fixture warranty.



Specifications VTP100GL-CL-32WPL-RTC-BLC-GUP-VTS

Project:	
Fixture Type:	Quantity:
Customer:	

7	ACCESSORIES	
СВС	(Cast back plate Spun Alum Cover)	
PC	(Button Photo Cell) Remote Only	
sc	(Scroll for Arms)	
SLC	(Sloped Ceiling Mount)	
SQ	(Square Back Plate)	
SWL	(Swivel)	
TBK	(Turnbuckle Kit)	

8 VOLTAGES				
120	208	240	277	

9 FINISHES					
Standard Grade	Marine Grade		Standard Grade	Marine Grade	
40	NA	Raw Unfinished	53	100	Copper Clay
41	101	Black	56	109	Silver
42	102	Forest Green	61	106	Black Verde
43	114	Bright Red	70	118	Painted Chrome
44	107	White	71	105	Painted Copper
45	112	Bright Blue	72	108	Textured Black
46	123	Sunny Yellow	73	125	Matte Black
47	120	Aqua Green	76	121	Textured Architectural Bronze
49	NA	Galvanized	77	127	Textured White
50	111	Navy	78	124	Textured Silver
51	103	Architectural Bronze	10	130	Aspen Green
52	104	Patina Verde	11	131	Cantaloupe
12	133	Lilac	13	132	Putty
Premium Grade	Marine Grade		Premium Grade	Marine Grade	
81	129	Extreme Chrome	64	116	Candy Apple Red
80	117	Textured Desert Stone	65	122	Cobalt Blue
67	119	Butterscotch	82	128	Graystone
66	115	Caramel	69	113	Gunmetal Gray
68	126	Black Silver			
Consult factory for additional paint charges and availability					

SHADE ACCESSORIES					
VTS 100 / 8"					



SQ

Specifications VTP100GL-CL-32WPL-RTC-BLC-GUP-VTS

Project: __ _____ Quantity: ___ Fixture Type: ___ Customer: _ **GLASS** ARM MOUNTS | Dimensions are Projection x Height | CB included with all arms **E9** | 28" x 40 5/8" E6 | 26 1/8" x 9 1/4" E13 | 34" x 34 3/8" E22 | 7 1/2" x 2" FR (Frosted) CL (Clear) **E25** | 23" x 5 1/4" E26 | 8 1/8" x 6" E24 | 10" x 2" PR (Prismatic BLU (Blue) E39 | 10 1/2" x 15 1/8" E27 | 10" x 2" E36 | 20 1/4" x 8" WALL MOUNTS | Dimensions are Projection x Height POST MOUNTS | Dimensions are Projection x Height AMB (Amber) GRN (Green) WM40 | 13 7/8" x 14 3/4" WM35 | 20 1/2" x 25" PM20 | 30 1/8" x 25" PM10 | 14 1/2" x 25" BG (White Ball Glass) RED (Red) **GUARDS** WM318 | 12" x 12 3/4" PENDANT MOUNTS | xx is Height of Pendant Stem **GUPC 100 GUP 100 Ballast Housing** RTC 31PENDxx | 23" w 41PENDxx | 23" x 23" 21PENDxx | 11 1/2" w **ACCESSORIES** RTCNC DBH CBC PC SLC

TBK

SWL