

Project: \_ Fixture Type: \_\_\_\_\_ Quantity: Customer: \_





## **Specifications**

#### General:

Due to size or weight, arms mounts may not accommodate all ANP luminaires.

#### Material:

All parts are high strength extruded aluminum .188 wall thickness.

All hardware provided shall be stainless steel or zinc plated

#### Fixture Mounting:

Dual clevis pin to male coupling.

#### **Post Arm Mounting:**

Slip tenon to accommodate 6" square pole.

Pole section of arm matches pole diameter and style.

# Electrical:

Pull wire provided.

## Finish:

Sequoia wood grain powder coat finish is skillfully hand streaked with black paint to mimic textured wood. #72 Matte Black paint finish is standard for decorative scroll and aluminum banding.


## Modifications:


Consult factory for custom or modified designs.

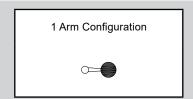


1 Lt Post Arm for Pendant Fixture

Weight: 38 lbs **EPA:** 3.99









2	NUMBER OF ARMS
1	One Arm Configuration

3	CENTER MOUNT OPTIONS
N/A	

4	POLE DIMENSIONS	
6	6" X 6" Square	

5		POLE STYLE	
S	Smooth		

6 FINISHES		
Sequoia	99	
Consult Factory for additional paint charges and availab		





